ISSN: 2322 - 0902 (P) ISSN: 2322 - 0910 (O)



#### Research Article

# MEDICINAL PLANTS USED IN *NEERILIVU* (DIABETES MELLITUS) IN TRADITIONAL MEDICINE - REVIEW AND ASSESSMENT OF SCIENTIFIC EVIDENCE

Rakulini Raveendran<sup>1\*</sup>, S. Sundararajan<sup>2</sup>, S. Victoria<sup>3</sup>, A. Balamurugan<sup>4</sup>, M. Muthukumaran<sup>4</sup> \*1P.G. Scholar, <sup>2</sup>Reader & HOD, <sup>3</sup>Principal, <sup>4</sup>Senior Lecturer, Dept. of Noi Naadal, Government Siddha Medical College, Palayamkottai, India.

#### **ABSTRACT**

Sarapenthira vaithiya murailkal (Neerilivu chikitchai) (SVM-NC) is a classic book written in a poetic form. It mentioned the treatment of Neerilivu (Diabetes Mellitus (DM). According to the mode of administration, Siddha medicines are categorized into two classes; Internal medicine and external medicine. Medicinal plants, Metals and Minerals are used to prepare medicines from ancient times for the treatment of Neerilivu (DM). According to the Siddha literatures signs and symptoms of Neerilivu can be compared with Diabetic Mellitus in modern aspect. Diabetic Mellitus is a chronic metabolic disorder. Many drugs are mentioned for the treatment of Neerilivu (DM) in SVM-NC. Aim: The aim of the study is to identify the types of Siddha drugs and its ingredients from SVM-NC and research article. Data were collected, tabulated and analysed. This information was used to identify the medicinal plants that are being used in the management of Neerilivu (DM) in the traditional medicine. Results and Discussion: Eighty-five drugs were identified from the analysis. Out of 85 drugs, 83 drugs (98%) are used as internally and 2 drugs (2%) are externally. Among the 85 internal medicine, 28 (33%) are *Chooranum*, 20 (24%) are home remedy, 12 (14%) are *Kudineer* and 8 (9%) are *Vizhuthu*. Two external medicines are oil. 124 medicinal plants were identified from 83 internal medicines. 63 Families were identified in 124 medicinal plants. 10% (26) Medicinal plants are belonging to Fabaceae family. From these plants, 34 (27%) plants are used as root, 19 (15%) plants are used as leaves and seeds and 17 (14%) plants are used as bark. These plants have Siddha properties; taste (Astringent: 41 (33%), bitter: 32 (26%), sweet: 28 (23%), potency (hot: 81 (61%), cool: 37 (30%) and efficacy (pungent: 68 (55%), sweet: 50 (40%). Among the 85 drugs, Cassia auriculata, Phyllanthus emblica, Strychnos potatorum, Terminalia chebula, Terminalia bellirica, Sysygium aromaticum and Salacia reticulata are used many times in medicine preparation. Previous researches showed that these ingredients have antidiabetic activity, hepatoprotectives and anti-oxidant. Conclusion: This review provides useful documented evidence and scientific evidence on the treatment of Neerilivu (DM) in traditional medicine.

**KEYWORDS:** *Neerilivu,* Diabetic Mellitus, Medicinal plants, Traditional Medicine.

#### **INTRODUCTION**

Over the past few years, it has been proven that the traditional medical system also plays a vital role in healthcare around the world. Siddha system of medicine is one of the traditional systems of medicine practiced predominantly in Sri Lanka and India. Siddha system considers the human body as a collection of tri-humors and seven basic elements. *Vatham, Pitham* and *Kapham* are the tri-humors which are the life constituents of the human body. The equilibrium of humors is considered as health and its disturbance or imbalance leads to disease. Siddha authentic texts are explained disease, diagnostic methods, treatment, preventive aspect, etc. Many Siddha Authentic text are available in Sri Lanka and India<sup>[1]</sup>.

Sarapenthira vaithiya murailkal (Neerilivu chikitchai) (SVM-NC) is an important text in Siddha System of traditional Medicine. It is a classic book written in a poetic form. It mentioned the treatment of Neerilivu (Diabetes Mellitus (DM). According to the mode of administration, Siddha medicines are categorized into two classes and they are internal medicine and external medicine. Medicinal plants, metals and minerals are used to prepare medicines from ancient times for the treatment of Neerilivu (DM). According to the Siddha literatures signs & symptoms of Neerilivu can be compared with Diabetic Mellitus in modern aspect. Diabetic Mellitus is a chronic metabolic disorder. Many drugs are mentioned for the treatment of Neerilivu (DM) in SVM-NC[2]. The aim of the study is to identify the

types of Siddha drugs and its ingredients from *SVM-NC* and research article. Data were collected, tabulated and analysed. This information was used to identify the medicinal plants that are being used in the management of *Neerilivu* (DM) in the traditional medicine.

#### **METHODOLOGY**

#### **Study Design**

It is a literature review. Data were collected from *Sarapenthira Vaithiya Murai (Neerilivu chikitsai) (SVM-NC)*, authenticated Siddha text and related research article.

#### Place and Duration of Study

Government Siddha Medical College and Hospital, Palayamkottai from March 2020 to March 2021.

#### **Data Collection**

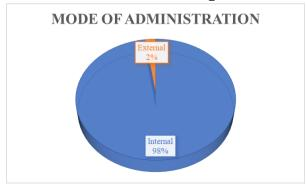
Data for the literature review were collected from SVM-NC and related journals. This information was used to identify the medicinal plants that are being used in the treatment of Neerilivu in the traditional medicine. For this purpose, 85 drugs were identified from the analysis. 124 medicinal plants from 63 families which were stated in the SVM-NC were reviewed among 85 drugs. The characteristics of the identified medicinal plants species for the review were taxonomic positions (Scientific, English and Tamil), families, the specific part used, Siddha properties (taste, potency and efficacy), pharmacological actions; validate the pharmacological action with relevant research article. These were recorded for the 124 selected medicinal plants. Information was obtained from the SVM-NC and website.

#### **Statistical Analysis**

Collected data were processed and statistically analyzed by a simple statistical method using Microsoft Excel 2019.

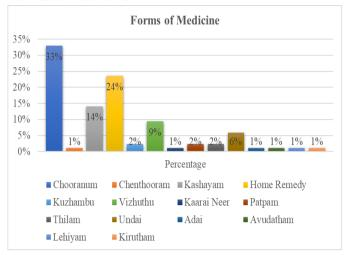
#### RESULTS AND DISCUSSION

#### Mode of Administration of drugs



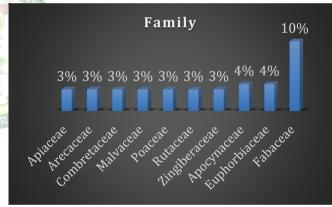
Eighty-five drugs were identified from the analysis. Out of 85 drugs, 83 drugs (98%) are used as internally and 2 drugs (2%) are externally.

#### Forms of Medicine



Among the 85 Internal medicine, 28 (33%) are *Chooranum*, 20 (24%) are home remedy, 12 (14%) are *Kudineer*, 8 (9%) are *Vizhuthu*, 5 (6%) are *Undai*, 2 (2%) are *Patpam*, *Thilam*, *Kuzhambu* and 1 (1%) are *Adai*, *Lehiyam*, *Kirutham* and *Kaarai neer*.

#### Family Distribution of Medicinal Plants



Among the 85 drugs, 124 medicinal plants are identified. 63 Families were identified in 124 medicinal plants. 10% (26) plants are belonging to Fabaceae, 4% (5) plants are belonging to Apocynaceaea and Euphorbiaceae and 3% (4) plants are belonging to Apiaceae, Arecaceae, Combretaceae, Malvaceae, Poaceae, Rutaceae and Zingiberaceae.

### **Taxonomic Position of the Medicinal Plants**

128 medicinal plants belonging to 63 families have been documented for treatment of *Neerilivi* (DM). The taxonomic position of the medicinal plants is briefed in Table 1.<sup>[3,4]</sup>

### **Table 1: Taxonomic Position of the Medicinal Plants**

Family Name	<b>Botanical Name</b>	English Names	Other Names
Acanthaceae	Hygrophila auriculata,	_	Nithagam, Ikkuram, Kaagandam,
Acanthaceae	Schumach	Long leaved barleria	Thuragatha moolam, Mundagam
	Justicia adhatoda Linn	Malabar - nut	Aadathodai, Vaasai
Alangiaceae	Alangium salvifolium	Sage leaved	,
(Cornaceae)	(Linn.f) Wang	Alangium	Ankolam, Chemmaram, Seai
Amaranthaceae	<i>Aerva lanata</i> . Linn Juss- ex schultes	Common wayside weed	Sirukan peelai, Katpethi, Paasana pethi, Kan peelai
	Alternanthera sessilis (Linn) R.Br.ex DC	Sessile plant	Kodduppai, Seethai
	Amaranthus tricolor, Linn		Silli, Meha naatham
Amaryllidaceae	Curculigo orchioides, Gaertn	Black musale	Vaaragi, Musali, Thaalamooli, Thiralaaram
Anacardiaceae	Anacardium occidentale. Linn	Cashew nut tree	Koddai munthiri maa, Kollammma
	Lannea coromandelica (Houtt) Merr	Rhus olina, Wodier, Jhingam	Mothgam, Udimaram
Annonaceae	Polyalthia longifolia (Sonn.) Thwaites		
Apiaceae	Anethum graveolens. Linn	The Dill, Gardendill, Anet	Sojik keerai seeds, Mathurikai
	Centella asiatica (Linn.) Urban	Indian Peenywort	Sandagi, Pindeeri, Yosanavalli
	Coriandrum sativum, Linn	Coriander seeds	Urul arisi, Thaniya
	Cuminum cyminum. Linn	Cumin seeds or fruit	Asai, Seeri, Upakumpapeesam, Natseeri, Pithanaasini,
Apocynaceae	Hemidesmus indicus. Linn R.Br	Indian Sarasaparilla, Country Sarasaparilla	Ankaari mooli, Naruneddi, Paathala mooli, Saaripam, Paartkodi, Kirushnavalli
	Holarrhena pubescens, Wall. Ex G.Don	The Kurchi, Tellicherry Bark, Concessi	Kasappu, Vetppalai, Kuvalap paalai, Kulap paalai
	Tabernaemontana divaricata (Linn)	East Indian rose bay, Ceylon Jasmine	Nanthipaththiri, Nanthiyavarththam, Paddidai, Valampuri, Sujothanan Maalai
	<i>Tylophora indica</i> (Burm.f.) Merrill	Vomiting swallow wort	Naippalai
	Watakaka volubilis (Linn) Staf	Sweet obtuse leaved minusops	Theem palai, Kodip paalai
Aponogetonaceae	Aponogeton monostachyon, Linn	Aquatic root	
Arecaceae	Areca catechu, Linn.	Areca nut boiled tender	
	Borassus flabellifer, Linn	Palmyra palm, Brab tree	Thaalam, Karumpuram, Edakam, Ghamam, Tharuviragan, Thaali
	Cocus nucifera	Coconut palm, Coconut tree	Thenku, Pologa karpavirudcham, Thaalai
	Phoenix dactylifera L.	Date palm	
Aristolochiaceae	Aristolochia indica, Linn,	Indian birthwort	Eswara mooli, Perun kizhangu,
Asteraceae	Vernonia cinerea. Linn Less	Ash colored fleabane	Sagathevi, Thevakantham, Sittilai
Bignoniaceae	Stereospermum colais (BuchHam.ex Dillw.)	Trumpet flower, Yellow snake powder	Kanni, Paadalimaram, Paadalam
Boraginaceae	Cordia dichotoma Forst.f	Sebestem plum	Naruvali, Naruvili, Seetham, Naruvuli
Brassicaceae	Brassica juncea, Czern &	Mustard	Iyavi
		l .	<u> </u>

Int. J. Ayur. Pharma Research, 2021;9(5):7-18

	Coss	arma Research, 2021;5 	
Burseraceae	Commiphora caudata		
Barberaecae	(Wight & Arn.) Engl		
Calophyllaceae	Mesua nagassarium (Burm.f) Kosterm	Ceylon iron wood	Nagam, Nagaputpam, Nakesaram, Kesaram, Sampeyapam
Capparaceae	Crataeva magna (Lour.) Dc.	Three leaved caper	Mavillingu, Kumarakam, Varani
Combretaceae	Terminalia arjuna. Roxb. Ex. DC wight & Arn	Arjuna myrobalan, Arjun	Aruchunam, Kagupam, Poothavam, Poolanthi
	Terminalia bellirica (Gaerin.) Roxb	Beleric Myrobalans	Asam, Amutham, Thanikkai,
	Terminalia chebula. Retz	Chebulic Myrobalan, Ink nut	Arithagi, Emavathi, Kadu
Convolvulaceae	Rivea hypocrateriformis (Disr.)	Velvet leaf, Wound plant	Karunchcharanai, Paadai, Malaithangi, Vaarigam, Wetpenthi, Vadathiruppi root
Costaceae	Costus speciosus (Koening ex Retz) J.E. Smith	Costus root	Kostam, Kuraa, Oli
Cucurbitaceae	Coccinia grandis (Linn) Voigt	Ivy gourd	
	Cucumis sativus Linn	Common Cucumber	Uruvaaram, Urrvaarugam, KatKaady, Mirunthu
	Luffa acutangula (Linn) Roxb	Ribbed luffa, Ribbed gourd, Ridged gourd	Koosavathi
Cyperaceae	Cyperus rotundus, Linn	Nut grass	Muththagkasu
Ebenaceae	Maba buxifolia (Rottb.) Pers.	of Ayurveda	
Euphorbiaceae	Euphorbia pilurifera, Linn	Australian Sthima weed	Siththira paaladai
	Macaranga peltata (Roxb.) Mull. Arg.	rma	
	Phyllanthus amarus. Schum & Thonn	Indian Phyllanthus	Kizhvaai Nelli, Keela nelli
	Phyllanthus emblica. Linn	Indian goseberry	Aamalam, Aalagam, Aampal, Aamarigam, Thaththari,
	Phyllanthus reticulatus. Pori		
Fabaceae	Abrus precatorius, Linn	Indian liquorice wild liquorice	Gundumani, Guntrimani, guntri viththu
	Acacia catechu, (Lin.f)	Black Catechu, cutch tree	
	Acacia nilotica (Linn.) Willd. ex Del. ssp. indica (Benth.) Brenan	Indian gum arabic tree	Karuvelam, Karuvel
	Cajanus cajan (Linn) Mill sp	Dholl	Aadaki, Kaachchi, Thorai,
	Cassia alata. Linn	Ringworm shrub	Semai akathi, Malai thakarai, Peiyakathi,
	Cassia Auriculata Linn	Cassia, Avaram	Avirai, Emapuddpy, Mekaari, Aakuli & Thalapoodam
	Cassia fistula. Linn	Indian Ladurnam, Pudding pipe tree, Purging cassia, Purging fistula	Sarakkonrai, Mathalai
	Cassia senna, Linn	Country senna (Indian or Tinnevelly senna)	Nila aavarai, Nilavagai, Naadu nilavirai, Aalakaalam
	Glycyrrhiza glabra, Linn	Jequitity, Indian or Jamaica Liquorice	Athingam, Addi, Mathookam, Kuntri vear

		Sensitive or humble	
	Mimosa pudica. Linn	plant, Touch me not	Thottar chinungi, Ilachchagi,
	Tamarindus indica Linn	Tamarind tree	Thingthurunee, Aampiram, Chinthooram, Chinthagam, Eagin, Chintham
	Trigonella foenum graecum Linn	Fenugreek, Greek hayes	Menthiyam, Maythy, Venthai
	Vigna mungo (Linn) Hepper	Black gram	Maadam, Maasam
Hypocrataceae	Salacia reticulata wight		Ponkorandi, Kadalranji
Iridaceae	Crocus sativus, Linn	Saffron	Gnalalppu, Kasmeeram
Lamiaceae	Gmelina asiatica. Linn		
	Plectranthus vettiveroides (Jacob) Singh & Sharma	White cus cus grass	
Lauraceae	Cinnamomum verum. J. Presl	Bark of Cinnamon	Karuvaap paddai
Liliaceae	Allium cepa. Linn	Onion	Vengayam, Erulli, Ulli, Eravulli, Kayam
Loganiaceae	Strychnos potatorum. Linn.f.	Clearing nut tree	Illam, Kathagam, Sillam, Theru
Malvaceae	Abutilon indicum, G.Don	The country mallow, Indian mush mallon	Kakkadi, Kikkasi
	Gossypium arboreum. Linn	Red cotton tree, cotton tree	
	Gossypium herbaceum Linn	Indian cotton plant	Achchathe napalai, Paty, Uththary, Kaatpaasam, Pannal
	Sterculia foetida. Linn	Tree of heaven	Pi Nari maram
Meliaceae	Azadirachta indica A.Juss	Marg <mark>osa t</mark> ree, Neem tree, Indian lilac	Ariddam, Thuththai, Nimpam, Paari pathiram, Pisu mantham, Vaathati, Veppu
Menispermaceae	Coscinium fenestratum. (Gaertn) Colebr	Tree turmeric, False Calumba	Thaaruvi, Kaalayakam
	Tinospora cordifolia (Willd) Miers ex Hook.f. & Thoms	Heart leaved moon seed, Tinospora, Gulancha tinospora	Amirthavalli, Somavalli, Amirthai, Amirthak kodi, Kundali
Moraceae	Artocarpus heterophyllus Lam	Jack fruit tree	Shakkai, Palavu, Palaasam,Varukkai, Eekaaravaley
	Ficus benghalensis, Linn	The banyan tree	Eyakkurotham, Kaamaram, Kooli, Tholmaram, Pazhumaram, Pootham, Vadam, Vaanokki
	Ficus racemosa, Linn	Country fig, Cluster Fig, Gular Fig	Atham, Athavu, Uthumparam, Koli, Suppirathsdam
Moringaceae	Moringa oleifera Lam.	Horse radish, Drum stick tree	Sikkuru, Kirancham, Kilavi, Soppanchanam
Musaceae	Musa paradisiaca. Linn	The Plantain tree	Ampanam, Arampai, Oosai, Kathali, Kavar,
Myristicaceae	Mystric fragrans Houtt	Nut Meg	Kulakkai, Jathikkai
Myrtaceae	Syzygium aromaticum (L) Merr. & L.M.Perry		
	Syzygium cumini (Linn) Skeels	Jambul	Sampu, Navval, Sathavam, Aarukatham, Surapipathirai
Nymphaeceae	Nelumbo nucifera, Gaertn	The sacred Lotus	Aravintham, Pundarikam, Kamalam
	Nymphaea nouchali,	The (white) water	Alpam, Kumutham, Kairavam
	burm.f.	lilly	·
Oleaceae	Nymphaea pubescens, Wild Jasminum grandiflorum,	White water lilly	Aampal, Kajiravam, Kumutham, Kairavam
	Linn	Common jasmine	Malli, Iruvatchi, Kodimallikai
Pandanaceae	Pandanus odoratissimus. Linn. F	Fragrant screw pine	Kandal, Kathagai, Kaithai, Paddigai, Musali

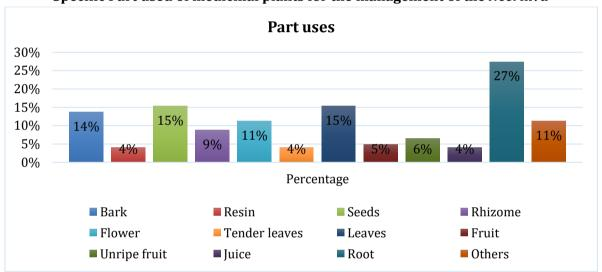
Int. J. Ayur. Pharma Research, 2021;9(5):7-18

Pedaliaceae   Sesamum indicum, Linn   Sesame   Thillam   Sesame   D.Don   C.Don.		IIII. J. Ayur. Pii	arma kesearch, 2021;	9(J):7-10
Pinaceae   Cedrus deodara (Roxb.ex   D.Don) G.Don.   deodar   D.Don) G.Don.   deodar   Piper longum   Long pepper   Aarkath, Ulavanaas, Rudari   Piper longum   Back pepper   Aarkath, Ulavanaas, Rudari   Piper longum   D.Don pepper   Aarkath, Ulavanaas, Rudari   Piper longum   D.Don pepper   Aarkath, Ulavanaas, Rudari   Piper longum   D.Don pepper   Aarkath, Ulavanaas, Rudari   Piper longum   Piper longum   D.Don pepper   Aarkath, Ulavanaas, Rudari   Poaceae   Plumbago zeylanica. Linn   Poaceae   Plumbago zeylanica. Linn   Saccharum officinarum. Linn   Saccharum officinarum. Linn   Sorghum vulgare (Linn)   Peis.   Vertveria zizanioides. (Linn)   Nash   Vertveria zizanioides. (Linn)   Vertveria zizani	Pedaliaceae	Sesamum indicum, Linn	0 2	Thilam
Piper hette, L.   Piper longum   Piper hette, L.   Piper longum   Piper nigrum. Linn   Black pepper   Kolakam, Kuru milagu, Vallisam, Maasan   Plantaginaceae   Plumbago zeylanica. Linn   Pennell   Plumbaginaceae   Plumbago zeylanica. Linn   Pens.   Sugarcane, Noble can   Punatpoosam, Ikku, Veai   Puna	Pinaceae	,	Himalayalan Cedar,	
Piper longum Linn   Black pepper   Rarkathi, Ulavanaasi, Kudari	Piperaceae			
Plantaginaceae   Piper nigrum. Linn   Black pepper   Kolakam, Kuru milagu, Vallisam, Maasan   Pennel   Pennel   gratiola   Pratiola   Pratiola	•	•	Long pepper	Aarkathi, Ulavanaasi, Kudari
Plantaginaceae   Planbago amonieri (Linn)   Pennell   Pennell   Pennell   Pennell   Pantaginaceae   Planbago zeylanica Linn   Bambos Arundinacea   Retz J Wild   Bamboo Thorny   Bamboo Thorny   Bamboo Thorny   Ari, Aampal, Paathiri, Mudngal, Velam   Saccharum officinarum.   Linn   Sorghum vulgare (Linn)   Pers.   Vetiveria zizanioides. (Linn) Nash   Vetiveria zizanioides. (Linn) Nash   Punatpoosam, Ikku, Veai   Punatpoosam, Ikku,				
Pennell   Plumbaginaceae   Plumbago zeylonica. Linn   Ceylon lead wort   Sithira mooli	Plantaginaceae	<u> </u>	* * *	
Plumbaginaceae   Plumbago zeylanica Linn   Bambusa arandinacea   Retzi Wiid   Bamboo   Mathukarai, Maraadam, Maruvakam, Maraceae   Linn   Maise, Great millet   Punatpoosam, Ikku, Veai	Tiantagniaceae			
Retz_  Wild   Saccharum officinarum.   Linn   Sugarcane, Noble cane   Punatpoosam, Ikku, Veai	Plumbaginaceae	Plumbago zeylanica. Linn	Ü	Sithira mooli
Saccharum officinarum. Linn   Sorghum vulgare (Linn)   Pers.   Vetiveria zizanioides. (Linn)   Nash   vetiver, Khus Khus   Kuruver, Vilalver, Iruveli, Viranam   Viziphus mauritiana, Lam   Ziziphus oenoplia (Linn)   Mill   Jackal Jujube	Poaceae	Bambusa arundinacea		Ari Aamnal Paathiri Mudnaal Volam
Lim   Sorghun vulgare (Linn)   Pers.   Vetiveria zizanioides. (Linn) Nash   Cuscus grass, vetiver, Khus Khus   Kuruver, Vilalver, Iruveli, Viranam   The indian jujube tree, Chinese dale   Ziziphus mauritiana, Lam   Ziziphus oenoplia (Linn)   Jackal Jujube   Ziziphus oenoplia (Linn)   Ziziphus oenoplia (Thumb.) Tiruvengadum   Ziziphus oenoplia (Ziziphus oenoplia (Thumb.) Tiruvengadum   Ziziphus oenoplia (Thumb.) Tiruvengadum   Ziziphus oenoplia (Ziziphus oenoplia		,		Art, Aumput, Fuutiiri, Muungut, Velum
Pers.   Vetiveria zizanioides.   Cuscus grass, vetiver, Khus Khus vetiver, Chinese dale ziziphus oenoplia (Linn) Mill Jackal Jujube			_	Punatpoosam, Ikku, Veai
Rhamnaceae   Ziziphus mauritiana, Lam   The indian jujube tree, Chinese dale   Ziziphus oenoplia (Linn)   Mill   Jackal Jujube			Maize, Great millet	
Rhamnaceae   Ziziphus mauritiana, Lam   Ziziphus oenoplia (Linn)   Jackal Jujube				Kuruver, Vilalver, Iruveli, Viranam
Rubiaceae  Rubiaceae  Catunaregum spinosa (Thumb.) Tiruvengadum  Catunaregum spinosa (Thumb.) Tiruvengadum  Rutaceae  Aegle marmelos Linn.corr  Citrus limon (Linn) Burm f Lime  Limonia acidissima Linn  Salvadoraceae  Azima tetracantha Lam  Santalaceae  Santalaceae  Santalum album. Linn  Sapindaceae  Cardiospermum halicacabum, Linn  Sapotaceae  Mandhuca longifolia (Rosning) Macbride  Manilkara hexandra (Roxb. Dubard Mimusops elengi. Linn  Similacaceae  Smilacaceae  Smilacaceae  Smilacaceae  Smilacaceae  Smilacaceae  Smilacaceae  Solanaceae  Datura metel, Linn  China root  Mathukkarai, Maraadam, Maruvakam, Common emetic tree, Common emetic tree  Modadple, Elemetic nut tree, Common emetic tree  Modo apple, Elephant apple, Curd fruit, Monkey fruit  Forest pepper  Mistletoe berry thorn, Four spined meneita  Sandalwood  Sandalwood  Sallon Vine, Heart Pea or Winter Cherry  The Narrow leaved Mohua, Mowa tree  Mohua, Mowa tree  Monus, Mowa tree  Manilkara hexandra (Roxb. Dubard mimusops  Pointed leaved ape flower  Smilacaceae  Smilacaceae  Smilac china Linn  China root  Mathusmigam, Mathusmeeki, Shenap pattai, Parankich chakkai  Dhatura (White Rowering) Thorn  Mumaththai	Rhamnaceae		The indian jujube	
Catunaregum spinosa (Thumb.) Tiruvengadum   Common emertic nut tree   Common emetic   Common e			Jackal Jujube	
Catunaregum spinosa (Thumb.) Tiruvengadum   Catunaregum spinosa (Thumb.) Tiruvengadum   Emertic nut tree, Common emetic tree   Mathukkarai, Maraadam, Maruvakam, Marukkaraip pazham   Mathukmam, Ninmaly, Maathuram   Sivaththurumam, Ninmaly, Maathuram   Sivaththurumam, Ninmaly, Maathuram   Sivaththurumam, Ninmaly, Maathuram   Mood apple, Curd fruit, Monkey fruit   Mood apple, Curd fruit, Mood appl	Rubiaceae	Catunareaum spinosa		
Rutaceae Rudaceae Rud			A district to	
Rutaceae Rut		( 1 1) 111 811	A CONTRACTOR OF THE PARTY OF TH	<u>V</u>
Rutaceae  Aegle marmelos Linn.corr Citrus limon (Linn) Burm f Lime  Limonia acidissima Linn Toddalia asiatica. Linn Lam  Salvadoraceae Azima tetracantha Lam Sandalwood Sapindaceae Cardiospermum halicacabum, Linn Sapotaceae  Madhuca longifolia (koening) Macbride Manilkara hexandra (Roxb. Dubard Mimusops elengi. Linn Smilacaceae Datura metel, Linn  Mood apple, Elephant apple, Curd fruit, Monkey fruit Nonkey fruit Kadippagai, Kapiththam, Vilavu, Vellil Kadippagai, Kapiththam, Vilavu, Vellil Kadippagai, Kapiththam, Vilavu, Vellil Radippagai, Kapiththam, Vilavu, Vellil Nadippagai, Kapiththam, Vilavu, Vellil Radippagai, Kapiththam, Vilavu, Vellil		Catunaregum spinosa (Thumb.) Tiruvengadum	Common emetic	
Limonia acidissima Linn	Rutaceae	Aegle marmelos Linn.corr	Bael tree, Holy fruit	1 1 1 1 1 1 1 1 1 1 1 1 1 1 1 1 1 1 1
Limonia acidissima LinnElephant apple, Curd fruit, Monkey fruitKadippagai, Kapiththam, Vilavu, VellilToddalia asiatica. Linn LamForest pepperSalvadoraceaeAzima tetracantha LamMistletoe berry thorn, Four spined meneitaChanganch chedi, Natchangan, MudchanganSantalaceaeSantalum album. LinnSandalwoodSapindaceaeCardiospermum halicacabum, LinnBallon Vine, Heart Pea or Winter CherryMudatkuttan, MudakkaruththanSapotaceaeMadhuca longifolia (Koening) Macbride (Koening) Macbride (Roxb. Dubard Mohua, Mowa tree)Iruppai, Kuligam, MathoogamManilkara hexandra (Roxb. Dubard MimusopsSeevani, SeevanthiSmilacaceaeSmilax china LinnChina rootMathusmigam, Mathusmeeki, Shenap pattai, Parankich chakkaiSolanaceaeDatura metel, LinnDhatura (White flowering) ThornUmmaththai		Citrus limon (Linn) Burm f	Lime	
Salvadoraceae  Azima tetracantha Lam  Mistletoe berry thorn, Four spined meneita  Santalaceae  Santalum album. Linn  Sandalwood  Sapindaceae  Cardiospermum Pea or Winter Cherry  Sapotaceae  Madhuca longifolia (koening) Macbride  Manilkara hexandra (Roxb. Dubard  Mimusops elengi. Linn  Smilacaceae  Smilax china Linn  Cherry  The Narrow leaved Mohua, Mowa tree  Mohua, Mowa tree  Obtuse leaved mimusops  Fointed leaved ape flower  Smilacaceae  Smilax china Linn  China root  Mathusmigam, Mathusmeeki, Shenap pattai, Parankich chakkai  Dhatura (White flowering) Thorn  Ummaththai		Limonia acidissima Linn	Elephant apple, Curd fruit, Monkey	Kadippagai, Kapiththam, Vilavu, Vellil
Santalaceae Santalum album. Linn Sandalwood Sapindaceae Cardiospermum halicacabum, Linn Pea or Winter Cherry Sapotaceae Madhuca longifolia (koening) Macbride Manilkara hexandra (Roxb. Dubard Mimusops elengi. Linn Smilacaceae  Smilacaceae Smilax china Linn China root Mathusmigam, Mathusmeeki, Shenap pattai, Parankich chakkai  Datura metel, Linn Chorry Intorn Mudatkuttan, Mudakkaruththan Mudatkuttan, Mudakkaruththan Mudatkuttan, Mudakkaruththan Mudatkuttan, Mudakkaruththan Iruppai, Kuligam, Mathoogam Iruppai, Kuligam, Mathoogam Seevani, Seevanthi  Ilanji, Ksaram, Vagulam Mathusmeeki, Shenap pattai, Parankich chakkai  Dhatura (White flowering) Thorn Ummaththai			Forest pepper	
Sapindaceae  Cardiospermum halicacabum, Linn  Sapotaceae  Madhuca longifolia (koening) Macbride  Manilkara hexandra (Roxb. Dubard  Mimusops elengi. Linn  Mathusmigam, Mathusmeeki, Shenap pattai, Parankich chakkai  Solanaceae  Datura metel, Linn  Ballon Vine, Heart Pea or Winter Cherry  Mudatkuttan, Mudakkaruththan  Mudatkuttan, Mudakkaruththan  Mudatkuttan, Mudakkaruththan  Mudatkuttan, Mudakkaruththan  Mudatkuttan, Mudakkaruththan  Mudatkuttan, Mudakkaruththan  Iruppai, Kuligam, Mathoogam  Seevani, Seevanthi  Ilanji, Ksaram, Vagulam  Mathusmigam, Mathusmeeki, Shenap pattai, Parankich chakkai  Dhatura (White flowering) Thorn  Ummaththai	Salvadoraceae		thorn, Four spined	
Sapotaceae  Madhuca longifolia (koening) Macbride  Manilkara hexandra (Roxb. Dubard  Mimusops elengi. Linn  Smilacaceae  Smilacaceae  Datura metel, Linn  Pea or Winter Cherry  Mudatkuttan, Mudakkaruththan	Santalaceae	Santalum album. Linn	Sandalwood	
Sapotaceae    Madhuca longifolia (koening) Macbride   Mohua, Mowa tree   Manilkara hexandra (Roxb. Dubard   Mimusops elengi. Linn   Pointed leaved ape flower   Ilanji, Ksaram, Vagulam     Smilacaceae   Smilax china Linn   China root   Mathusmigam, Mathusmeeki, Shenap pattai, Parankich chakkai     Solanaceae   Datura metel, Linn   Dhatura (White flowering) Thorn   Ummaththai	Sapindaceae		Pea or Winter	Mudatkuttan, Mudakkaruththan
Manilkara hexandra (Roxb. DubardObtuse leaved mimusopsSeevani, SeevanthiMimusops elengi. LinnPointed leaved ape flowerIlanji, Ksaram, VagulamSmilacaceaeSmilax china LinnChina rootMathusmigam, Mathusmeeki, Shenap pattai, Parankich chakkaiSolanaceaeDhatura (White flowering) ThornUmmaththai	Sapotaceae	0 ,	The Narrow leaved	Iruppai, Kuligam, Mathoogam
Roxb. Dubard   mimusops   Seevani, Seevanthi				
Mimusops elengi. LinnPointed leaved ape flowerIlanji, Ksaram, VagulamSmilacaceaeSmilax china LinnChina rootMathusmigam, Mathusmeeki, Shenap pattai, Parankich chakkaiSolanaceaeDhatura (White flowering) ThornUmmaththai				Seevani, Seevanthi
Solanaceae  Datura metel, Linn  China root  pattai, Parankich chakkai  Dhatura (White flowering) Thorn  Ummaththai			Pointed leaved ape	Ilanji, Ksaram, Vagulam
Solanaceae Dhatura (White Datura metel, Linn Ilowering) Thorn Ummaththai	Smilacaceae	Smilax china Linn		
	Solanaceae	Datura metel, Linn	flowering) Thorn	
Solanum melongena Linn Egg plant, Brinjal Valuthalai, Vali thunai		Solanum melongena Linn		Valuthalai, Vali thunai

Rakulini Raveendran et al. Medicinal Plants Used in Neerilivu (Diabetes Mellitus) in Traditional Medicine

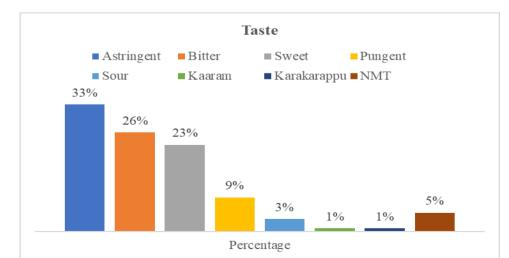
	Solanum torvum Swartz	Unarmed night shade	Sundaik keerai, Malaisundai, Kaduki
Symplocaceae	Symplocos racemosa Roxb	The Lodh tree, Lottur bark	Kaasa sangai, Kaaya vilai, Thillagam, Loththu kaththol, Vellathippattai
Taccaceae	Tacca pinnatifida, Forst. f.	Wild Amorphophalus	Kattu chenai, Periya karunai
Umbelliferae	Ferula asafoetida Linn	Asafoetida	Athiyakirakam, Inku, Iranam, Iraamadam, Kanthi, Kaayam, Santhunaasam, Poothanaasam, Vallegam
Zingiberaceae	Curcuma longa Linn	Turmeric	Arisanam, Kaansani, Nisi, Peetham
	Curcuma zedoaria, Rosc.	The round white zedoary	Seemai Kichchili kizhangu, Poola Poolan kilangu, Kachchoram
	Elettaria cardamomum, Moton	Cardamom Seeds	Aanchi, Korangam, Thudi
	Zigiber officinale, Rose	Dried Ginger	Arukkan, Ingi, Verkombu
Zygophyllaceae	Tribulus terrustris. Linn	Mall Caltrops	Thirikandam, Thirikandakam

Specific Part used of medicinal plants for the management of the Neerilivu

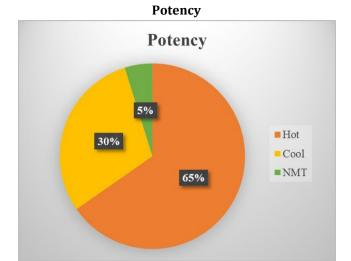


Among the 124 medicinal plants, 34 (27%) plants are used as root, 19 (15%) plants are used as leaves and seeds and 17 (14%) plants are used as bark, 14 (11%) plants are used as flowers, 11 (9%) plants are used as rhizome, 8 (6%) plants are used as unripe fruit, 6 (5%) plants are used as fruit, 5 (4%) plants are used as juice, tender leaves and resin.<sup>[3,4]</sup>

# Siddha properties of the medicinal plants Taste

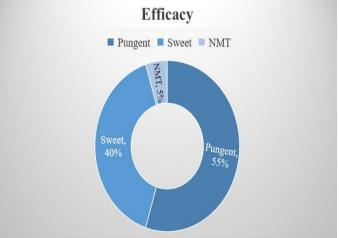


33% (41) have astringent, 26% (32) have bitter, 23% (28) have sweet, 9% (11) have pungent, 3% (4) have sour taste and 1% (1) has Kaaram and Karakarappu.

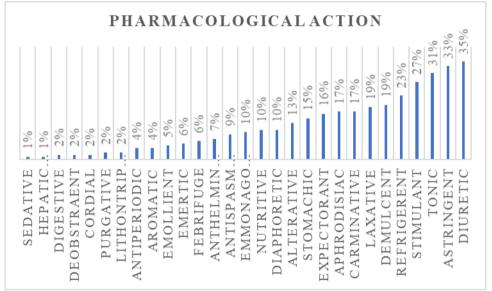


61% (81) plants have hot and 30% (37) plants have cool potency.<sup>[3,4]</sup>

# Efficacy

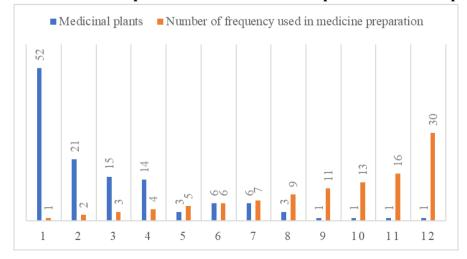


55% (68) have pungent and 40% (50) have sweet efficacy  $^{[3,4]}$ 



35% (43) plants have diuretic, 33% (41) plants have astringent, 31% (38) plants have tonic, 27% (34) plants have stimulant, 23% (28) plants have refrigerant, 19% (24) plants have demulcent and laxative, 17% (21) plants have approximate and carminative, 16% (20) plants have expectorant, 15% (18) have stomachic and 13% (16) plants have alterative pharmacological action<sup>[3,4]</sup>.

#### Description of number of frequencies used the medicinal plants in medicine preparation



Among the 85 drugs, 124 medicinal plants are used in medicine preparation. Cassia auriculata is used in 30 drug preparation, Phyllanthus emblica is used in 16 drug preparation, Strychnos potatorum is used in 13 drug preparation, Terminalia chebula is used in 11 drug preparation, Terminalia bellirica, Salacia reticulata and Sysygium aromaticum are used in 9 drug preparation, Zingiber officinale, Rivea hypocrateriformis, Piper nigrum, Elettaria cardamomum, Cyperus rotandus and Cuminum cyminum are used in 7 drug preparation and Glycyrrhiza glabra, Gossypium herbaceum, Mystric fragans, Piper longum, Satalum album and Tribulus *terrustris* are used in 6 drug preparation.<sup>[3,4]</sup>

# Summarized the Biological Activity of Medicinal Plants

## Cassia auriculata Linn Antihyperglycemic activity

Latha and Paris et al., 2003 studied that the aqueous extraction of *Cassia auriculata* flower has anti-hyperglycaemic effect and improved gluconeogenesis during diabetes is shifted towards normal and the extract improves the glucose utilization by increasing glycolysis. The effect of *Cassia auriculata* flower extract was significantly greater than that of glibenclamide<sup>[5]</sup>.

Gupta et al., 2009 found that the present study was designed to test the anti-atherosclerotic capacity of aqueous extract of Cassia auriculata L. leave in streptozotocin (STZ)- induced diabetic rats. Rats were induced diabetic by STZ (45mg/kg, ip). Diabetic rats were administered orally with C. auriculata leaf extract at a dose of 400mg/kg daily for 21 days. The supplementation of extract to the diabetic rats produced significant reductions in fasting blood glucose and significant changes in serum lipid profile and apolipoprotein B. Lipid peroxidation was found to be pointedly suppressed in extract-fed diabetic rats. Significant reduction in serum levels of oxidized low-density lipoprotein, soluble vascular cell adhesion molecule and plasma fibrinogen with a concomitant elevation in serum nitric oxide has been observed in diabetic rats treatment with aqueous Histopathological examination of heart myocardium of extract treated diabetic rats revealed reverse of fatty change toward normal. These results suggest that C. auriculata aqueous leaf extract shows antiatherosclerotic role in the diabetes and it suggest that extract may help to prevent the progression of heart diseases[6].

### **Anti-oxidant activity**

Juan-Badaturuge et al., 2011 found that the alcoholic extract from the aerial part of *Cassia auriculata* showed effective antioxidant activity when

evaluated by DPPH radical scavenging, lipid peroxidation and reducing power analysis<sup>[7]</sup>.

#### Hepatoprotective

Jaydeokar. et al., 2014 found that the root extract of *C. auriculata* has hepatoprotective activity against ethanol and antitubercular drug-induced hepatotoxicity in rats, possibly due to an inhibition of hepatic metabolizing enzymes and antioxidant activity<sup>[8]</sup>.

### Phyllanthus emblica Linn Anti hyperglycemic activity

Srinivasan et al., 2018 found that the different concentrations of quercetin show significant antihyperglycemic effects and effective defence mechanisms in STZ-induced diabetic rats<sup>[9]</sup>.

#### Anti-oxidant

Pientaweeratch et al., 2016 has studied that the ethanol *P. emblica* extract contain high phenolic content and showed the most potent antioxidant property<sup>[10]</sup>.

#### Hepatoprotective

Thilakchand et al., 2013 *Phyllanthus emblica* has been proven to provide protection againstvarious types of hepatotoxic agents, such as ethanol, paracetamol, carbon tetrachloride, heavy metals, ochratoxins, hexachlorocyclohexane and antitubercular drugs. Regular diet of *P. emblica* has been shown to be helpful in reducing hyperlipidemic, metabolic syndrome, hepatocellular carcinoma and hepatotoxicity resulting from iron overload. The main constituents of photochemical quercetin, gallic acid, corilagin and ellagic acid were also identified as hepatoprotective against the toxicity of paracetamol, microcystins, galactosamine and lipopolysaccharide<sup>[11]</sup>.

# Strychnos potatorum. Linn.f. Anti hyperglycemic activity

Yadav, et al., 2014 found that *Strychnos potatorum* has antidiabetic activity. In Wistar albino rat, the diabetic state was induced by intra peritoneal injection of alloxan at a dose of 100 mg/kg of body weight. Blood glucose level drops by 53% with extract treatment, demonstrating the antidiabetic potential of the plant. The insulin level also raised up to  $61 \mu \text{g/ml}$  within 30 days of extract treatment compared to control with  $51 \mu \text{g/ml}$ . Plant extract has efficiently reduced the initial cholesterol  $219 \mu \text{g/ml}$  level into  $170 \mu \text{g/ml}^{[12]}$ .

#### Anti-oxidant and Hepatoprotective activity

Sanmugapriya & Venkataraman (2006) has studied that the present research shows the hepatoprotective and antioxidant activities of the seed powder (SPP) and aqueous extract (SPE) of *Strychnos potatorum* seeds against CCl4- induced acute hepatic damage. Hepatic damage was achieved

by injecting 3ml/kg, s.c. of CCl4 in equal proportion with olive oil. Both SPP and SPE at the doses 100 and 200mg/kg, p.o. provided significant (p<0.001) hepatoprotective action by reducing the serum marker enzymes such as serum glutamate oxaloacetate transaminase (SGOT) and glutamate pyruvate transaminase (SGPT). They also reduce the high levels of ALP and serum bilirubin. Reduced enzymic and nonenzymic antioxidant levels and high levels of lipid peroxide levels are restored to normal by administration of SPP also Histopathological studies confirmed hepatoprotective activity of SPP and SPE compared with the CCl4 treated control groups. The results obtained were compared with Silvmarin (50mg/kg, p.o.), the standard drug. SPE (200mg/kg, p.o.) has shown significant hepatoprotective activity similar to that of the standard drug, Silymarin (50mg/kg, p.o.)[13].

## Terminalia chebula. Retz Anti hyperglycemic activity

Rao & Nammi (2006) studied that the chloroform extract of T. chebula seeds produced dose-dependent reduction in blood glucose of diabetic rats and comparable with that of standard drug, glibenclamide in short term study. It also produced a significant reduction in blood glucose in a long term study. Significant renoprotective activity is observed in T. chebula treated rats. The results show a long-term action on lowering of blood glucose by T. chebula and is probably mediated through increased secretion of insulin from the  $\beta$ -cells of Langerhans or through extra pancreatic mechanism<sup>[14]</sup>.

#### Anti-oxidant and Hepatoprotective activity

Lee, et al., 2005 found that an aqueous extract of fruit of *T. chebula* on the tert-butyl hydroperoxide (t-BHP)- induced oxidative injury detected in cultured rat primary hepatocytes and rat liver. Both treatment and pre-treatment of the hepatocytes with the *T. chebula* extract (TCE) significantly reversed the t-BHP-induced cvtotoxicity cell and lactate dehydrogenase leakage. In addition, TCE has shown in vitro ferric-reducing antioxidant activity and 2,2diphenyl-1-picryhydrazyl free radical-scavenging activities. The in vivo study has shown that pretreatment with TCE (500 or 1000 mg/kg) by gavage for 5 d before a single dose of t-BHP (0.1mmol/kg i.p.) significantly reduced the serum levels of the hepatic enzyme markers aspartate aminotransferase and alanine aminotransferase and reduced the indicators of oxidative stress in the liver, such as the glutathine disulfide content and lipid peroxidation, in a dose dependent manner. Histopathologic studies of the rat livers have shown that TCE has reduced the incidence of liver lesions, including hepatocyte

swelling and neutrophilic infiltration, and repaired necrosis induced by t-BHP. Based on the results described above, we assume that TCE has the potential to play a role in the hepatic prevention of oxidative damage in living systems<sup>[15]</sup>.

# *Terminalia bellirica* (Gaerin.) Roxb Anti hyperglycemic activity and antioxidant

Gupta et al., 2020 found that Antioxidant activities of extracts were measured using in vitro assays viz., DPPH free radical scavenging, reducing power, hvdroxyl radical scavenging phosphomolybdate assays. Antidiabetic potential is measured by in vitro a-amylase inhibitory activity and in vivo serum biochemical assays in alloxaninduced diabetic rats. Ethyl acetate (EA) extract showed considerable free radical scavenging abilities in DPPH and HRSA assays (up to 94%), reducing power assay and appreciable total antioxidant power in phosphomolybdate assay (78mg PGE/g). The EA extract showed comparatively better a-amylase inhibitory activity (IC50 43.5mg/ml) as compared to aqueous (AQ) extract (IC50 74.8mg/ml). The activity was similar to standard drug acarbose. Antidiabetic activity of extracts was studied in alloxan-induced diabetic rats for 28 days. The ethyl acetate extracts also exhibited superiority over the aqueous extracts during in vivo antidiabetic assays. The results revealed that *T. bellirica* fruit extracts possess antioxidant, a-amylase inhibitory and antidiabetic activities and hence it could be helpful for the management of hyperglycemia and oxidative stress<sup>[16]</sup>.

#### Hepatoprotective

Gupta et al., 2021 found that Long term use overdose of diclofenac (DCF), an antiinflammatory drug is known to cause oxidative stress and liver damage. The present study reports on the antioxidant, and hepatoprotective activities of T. bellirica (Tb) fruit aqueous and ethyl acetate extracts and its bioactive compound ellagic acid (EA) against DCF-induced toxicity. In vitro antioxidant activities were measured by ABTS and FRAP assays while antiinflammatory activity was assessed by the albumin denaturation method. The adverse effects of DCF and hepatoprotective potential of Tb extracts and EA were tested in serum and liver tissue of rats after oral administration for 21 days. Silvmarin was used as standard hepatoprotective agent for comparison. Hepatic markers analysed in serum included ALP, GPT, GOT, LDH, γ-glutamyl transferase, total protein, creatinine, and uric acid while superoxide dismutase (SOD) and catalase (CAT) were analysed in liver tissue. The EA has shown superior ABTS radical scavenging, FRAP, and anti-inflammatory activities as compared to fruit extracts. DCF treatment has led to increase in the levels of most of the serum hepatic markers with decline in total serum protein as well as SOD and CAT in liver tissue. The supplementation of extracts, EA and silymarin in DCF treated rats significantly reduced the adverse effects of DCF on serum and tissue markers. Histopathology of the liver shown that extracts and EA significantly reduced the degree of liver fibrosis. The hepatoprotective potential of EA was comparable to the silymarin but activity of Tb fruit extracts was slightly lower. Among fruit extracts ethyl acetate extract has shown better activity than aqueous extract. The results showed that ellagic acid and T. bellirica fruit extracts have potential to mitigate oxidative stress hepatotoxicity produced by long term use of diclofenac[17].

### Syzygium aromaticum (L) Merr. & L.M.Perry Anti hyperglycemic activity, Anti-oxidant & Hepatoprotective

Adefegha et al., 2014 found that Diabetic rats were placed on dietary regimen containing 20-40 g kg-1 clove bud powder. The results showed that supplementation with Clove Bud Powder (CBP) gradually reduced blood glucose level in diabetic rat compared to control diabetic rats without CBP supplementation (DBC). In addition, reduced activity of α-glucosidase was observed in CBP and metformin- treated rat groups when compared to that of the DBC rat group. In addition, the DBC group had significantly (P<0.05) higher lipid concentrations (except for high-density lipoprotein cholesterol) compared to all other groups. Furthermore, CBP had significantly (P<0.05) reduced activity of liver enzymes (alanine aminotransferase, aspartate aminotransferase and alkaline phosphatase) and showed high levels of antioxidant status (glutathione, ascorbic acid, superoxide dismutase and catalase)[18].

# Salacia reticulata wight

## Anti hyperglycemic activity

Radha et al., 2009 found that, *Salacia reticulata* bark was tested for its hypoglycemic and hypo-lipidaemic effect. Sixty type II diabetics were enrolled, consisting of experimental group 30 and control group 30. The experimental group received 2 grams of K *Salacia reticulata* powder daily for a period of 90 days and control group did not receive any supplements. Blood glucose levels before and after treatment was estimated in both groups at baseline and at 90 days. There was slightly decrease in fasting blood glucose, HbA1c and lipid levels at the end of 90 days in the supplemented group. The experimental group showed encouraging results which call for long term supplementation in Diabetes Mellitus<sup>[19]</sup>.

#### **Anti-oxidant and Hepatoprotective**

Yoshikawa et al., 2002 studied that the hepatoprotective effects of the hot water (SRHW) and methanolic (SRM) extracts from the roots and stems of Salacia reticulata were evaluated using an oxidative stress-induced liver injury model. Both SRM extracts (400mg/kg, SRHW and significantly suppressed the increase in Glutamic Oxaloacetic Transaminase (GOT) and Glutamic Pyruvic Transaminase (GPT) activities in carbon tetrachloride (CCl4)- treated mice. These extracts also inhibited CCl4- induced thiobarbituric acidreactive substance (TBA-RS) formation, which shows an increased lipid peroxidation in the liver. A good correlation (r50.945, p, 0.01) was observed between the number of phenolic compounds in the extracts and their inhibitions of TBA-RS formation. The IC50 values of the extracts on 1. 1-diphenyl-2picrylhydrazyl (DPPH) radical scavenging were less than 10mg/ml and the antioxidative activities of six phenolic compounds from the roots of *S. reticulata* were tested. Mangiferin, (-)-49-0'-methylepigallocatechin. (-)-epicatechin- $(4b \rightarrow 8)$ -(-)-4'-0methylepigallocatechin, which a main phenolic compounds, showed potent scavenging activity on DPPH radicals and their concentrations required for 50% reduction of 40mM DPPH radicals were 5.9, 10, and 3.2mM, respectively. On the other hand, against the CCl4-induced serum GOT and GPT elevations and TBA-RS formation in mice, mangiferin and (-)-49-0methyle pigallocatechin showed potent activity at a dose of 100mg/kg, but (-)-epicatechin- $(4\beta\rightarrow 8)$ -(-)-4'-0-methyle pigallocatechin did not. These results suggest that the antioxidative activity of the main phenolic compounds is involved in the hepatoprotective activity of S. reticulate<sup>[20]</sup>.

#### CONCLUSION

Among the 124 medicinal plants, Cassia auriculata, Phyllanthus emblica, Strychnos potatorum, Terminalia chebula, Terminalia bellirica, Sysygium aromaticum and Salacia reticulata are used many times in medicine preparation. Previous researches showed that these ingredients have anti-diabetic activity, hepatoprotectives and anti-oxidant. This review provides useful documented evidence and scientific evidence on the treatment of Neerilivu (DM) in traditional medicine.

#### REFERENCES

- 1. Uthamaroyan, CS. A compendium of Siddha doctrine. 1<sup>st</sup> ed. Dept. of Indian Medicine & Homeopathy, Chennai. 2005; 301-335.
- Vasutheva Sasthiri, K. Sarapenthira vaithiya murailkal (Neerilivu chikitchai). Thanjai Saraswathi mahal publication, Srirangam, 10-70, 91-126.

- 3. Murugesha muthaliyar, K. S., 1936. *Gunapadam* (*Muligai vakuppu*), Materia Medica Part I & II. 1st ed. Government press.
- 4. Vivian, S., 2008. *Gunapadam* II. 1st ed, Harinee enterprises.
- 5. Latha M, Pari L. Antihyperglycaemic effect of Cassia auriculata in experimental diabetes and its effects on key metabolic enzymes involved in carbohydrate metabolism. Clin Exp Pharmacol Physiol. 2003 Jan; 30(1–2): 38–43.
- 6. Gupta S, Sharma SB, Bansal SK, Prabhu KM. Antihyperglycemic and hypolipidemic activity of aqueous extract of Cassia auriculata L. leaves in experimental diabetes. J Ethnopharmacol. 2009 Jun; 123(3): 499–503.
- 7. Juan-Badaturuge M, Habtemariam S, Thomas MJK. Antioxidant compounds from a South Asian beverage and medicinal plant, Cassia auriculata. Food Chem. 2011 Mar; 125(1):221–5.
- 8. Jaydeokar AV, Bandawane DD, Bibave KH, Patil TV. Hepatoprotective potential of *Cassia auriculata* roots on ethanol and antitubercular drug-induced hepatotoxicity in experimental models. Pharm Biol. 2014 Mar; 52(3):344–55.
- 9. Srinivasan P, Vijayakumar S, Kothandaraman S, Palani M. Anti-diabetic activity of quercetin extracted from Phyllanthus emblica L. fruit: In silico and in vivo approaches. J Pharm Anal. 2018 Apr; 8(2): 109–18.
- 10. Pientaweeratch S, Panapisal V, Tansirikongkol A. Antioxidant, anti-collagenase and anti-elastase activities of *Phyllanthus emblica*, *Manilkara zapota* and silymarin: an *in vitro* comparative study for anti-aging applications. Pharm Biol. 2016 Sep 1; 54(9): 1865–72.
- 11. Thilakchand KR, Mathai RT, Simon P, Ravi RT, Baliga-Rao MP, Baliga MS. Hepatoprotective properties of the Indian gooseberry (Emblica officinalis Gaertn): a review. Food Funct. 2013;4(10):1431.
- 12. Yadav K, Kadam P, Patel J, Patil M. Strychnos potatorum: Phytochemical and pharmacological review. Pharmacogn Rev. 2014; 8(15):61.

- 13. Sanmugapriya E, Venkataraman S. Studies on hepatoprotective and antioxidant actions of Strychnos potatorum Linn. seeds on CCl4-induced acute hepatic injury in experimental rats. J Ethnopharmacol. 2006 Apr; 105(1–2): 154–60.
- 14. Rao NK. Nammi S. Antidiabetic renoprotective effects of the chloroform extract Terminalia chebula Retz. seeds in streptozotocin-induced diabetic **BMC** rats. Complement Altern Med. 2006 Dec; 6(1):17.
- 15. Lee H-S, Won NH, Kim KH, Lee H, Jun W, Lee K-W. Antioxidant Effects of Aqueous Extract of Terminalia chebula in Vivo and in Vitro. Biol Pharm Bull. 2005; 28(9):1639–44.
- 16. Gupta A, Kumar R, Pandey AK. Antioxidant and antidiabetic activities of Terminalia bellirica fruit in alloxan induced diabetic rats. South Afr J Bot. 2020 May; 130: 308–15.
- 17. Gupta A, Kumar R, Ganguly R, Singh AK, Rana HK, Pandey AK. Antioxidant, anti-inflammatory and hepatoprotective activities of Terminalia bellirica and its bioactive component ellagic acid against diclofenac induced oxidative stress and hepatotoxicity. Toxicol Rep. 2021; 8: 44–52.
- 18. Adefegha SA, Oboh G, Adefegha OM, Boligon AA, Athayde ML. Antihyperglycemic, hypolipidemic, hepatoprotective and antioxidative effects of dietary clove (*Szyzgium aromaticum*) bud powder in a high-fat diet/streptozotocin-induced diabetes rat model: Effects of dietary clove in a high-fat diet/streptozotocin-induced diabetes rat model. J Sci Food Agric. 2014 Oct; 94(13): 2726–37.
- 19. Radha R, Amrthaveni M. Role of medicinal plant Salacia reticulata in the management of Type II Diabetic Subjects. Ancient Science of life. 2009; 29(1): 14-16.
- 20. Yoshikawa M, Ninomiya K, Shimoda H, Nishida N, Matsuda H. Hepatoprotective and Antioxidative Properties of Salacia reticulata: Preventive Effects of Phenolic Constituents on CCl4-Induced Liver Injury in Mice. Biol Pharm Bull. 2002; 25(1):72–6.

#### Cite this article as:

Rakulini Raveendran, S. Sundararajan, S. Victoria, A. Balamurugan, M. Muthukumaran. Medicinal Plants Used In Neerilivu (Diabetes Mellitus) in Traditional Medicine- Review and Assessment of Scientific Evidence. International Journal of Ayurveda and Pharma Research. 2021;9(5):7-18.

Source of support: Nil, Conflict of interest: None Declared

#### \*Address for correspondence Dr. Rakulini Raveendran

PG Scholar,

Dept. of Noi Naadal, Government Siddha Medical College, Palayamkottai.

Email: r.rakulini@gmail.com

Disclaimer: IJAPR is solely owned by Mahadev Publications - dedicated to publish quality research, while every effort has been taken to verify the accuracy of the content published in our Journal. IJAPR cannot accept any responsibility or liability for the articles content which are published. The views expressed in articles by our contributing authors are not necessarily those of IJAPR editor or editorial board members.