ISSN: 2322 - 0902 (P) ISSN: 2322 - 0910 (0)



Research Article

A RANDOMIZED CLINICAL TRIAL OF *RASAPUSHPADI MALAHARA* ON *VICHARCHIKA* W.S.R. TO ECZEMA

Reetesh Ramnani^{1*}, Mukesh Chaudhari¹, Amit kumar Sharma¹, K.Shankar Rao²

*1PhD Scholar, 2Professor & HOD, P.G. Department of Rasashastra & Bhaishajya Kalpana, NIA, Jaipur.

ABSTRACT

Skin disorders are most common occurring diseases in places where humidity prevails throughout the year. *Vicharchika* and Eczema both having resemblance in set of their clinical signs. *Rasapushpadi Malhara* (RPM) is Rasa preparation described in *Rasa tarangini* which is indicated in some skin disorders like *Phirang, Vrna, Vicharchaika* etc. In present study two samples of *Rasa Pushpa* (RP) has been prepared by two methods i.e. *Kupipakva* method and *Damru yantra* method. Both the samples were further used to prepare two samples of *Rasapushpadi Malhara* using *Siktha taila* as base and ratio of *Siktha & Til taila* was taken in ratio of 1: 5 according to the season. The randomized control clinical trial was carried out in between two groups. Both groups showed significant results on different clinical parameters like *Kandu, Daha, Srava, Rukshta, Pidika, Vaivaranyata, Pidika, Raji,* but group B showed highly significant result in EASI Score, which indicates severity of eczema. Level of significance in Group B for EASI Score is, P<0.00001. *Rasapushpadi Malahara* is very potent in treatment of *Vicharchika* as it contains mineral and herbal drugs like *Parada, Kasisa, Saindhava, Sphatika, Wax, Tila taila,* all having good antibacterial and antifungal properties. So this formulation showed significant results only by external application.

KEYWORDS: *Vicharchika*, Eczema, EASI, *Rasapushpadi* Malahara, *Rasa Pushpa*.

INTRODUCTION

The use of metals and minerals in therapeutics in the form of *Rasayoga* has been started from the period of classical texts. However their use has flourished only after the development of *Rasashastra*. Scholars of *Rasashastra* have preferred *Rasayoga* over herbal preparations because of their supremacy in providing quick relief and even treating the incurable diseases.

Rasapushpadi malhara^[1] is one such preparation mentioned in Rasa tarangini containing ingredients like Parada, Saindhava, Kasis and Siktha taila having indications like Phiranga, Vicharchika, Vrana etc. In the present study Rasapushpa was made by Kupipakwa^[2] and Damroo yantra method. ^[3] After it was used for preparation of Rasapushpadi Malahara by using Siktha and Tila taila in the ratio of 1:5 according to season. ^[4]

Skin disorders are most common occurring diseases in places where humidity prevails throughout the year. According to Charak^[5] Vicharchika, the skin lesion with itching boil (eruption), darkness and profuse oozing. Acharya Vagbhata^[6] further mentioned Lasikadhya instead of Bahusrava. According to Shushrut^[7] condition in

which skin is dry with severe itching & marked linings present in *Vicharchika*.

Aims and objectives

Present Research work has been undertaken with the following objectives.

Clinical efficacy of 2 samples of 'Rasapushpadi malhara made by 2 different methods in the management of Vicharchika.

Material and Methods

Selection of Cases: A total 30 patients of *Vicharchika* were randomly selected for the present study, from the OPD and IPD of NIA, Jaipur.

Inclusion criteria

- 1. Patients willing for trial.
- 2. The patients who ages in between 16–70 years were selected.
- 3. The patients having clinical signs and symptoms of *Vicharchika*.
- 4. The patients having complained less than 10 year duration.

Exclusion criteria

- 1. Below the age of 16 years and above 70 years.
- 2. Patients with illness >10 year.

- 3. Patients with long term Steroid and cytotoxic treatment.
- 4. Patients having concomitant illness like HTN, DM-II. Chronic Neurodermatitis.
- 5. Patients with evidence of malignancy.
- 6. Pregnant or lactating women.

Criteria for Diagnosis

Classical signs & symptoms of *Vicharchika* according to *Ayurveda* and Modern system of medicine.

A special proforma was prepared incorporating all the signs & symptoms of *Vicharchika* (Eczema) as well as the *Dushti Lakshana* of *Dosha, Dushya, Srotas* and *Agni* etc. On the basis of the Performa, all the patients of the present study were examined in detail.

Subjective parameter

Ayurveda is a subjective science. To give results, objectively and for statistical analysis, following signs and symptoms of *Vicharchika* was adopted:

Scoring criteria

1. Kandu (pruritis)

- 0 -No itching
- 1 Mild itching not disturbing normal activity
- 2 Occasional itching disturbs normal activity
- 3 Itching present continuously & even disturbing sleep

2. Daha (burning)

- 0 No burning sensation
- 1 Mild type of burning not disturbing normal activity

- 2 Occasionally burning disturbing normal activity
- 3 Burning present continuously & even disturbing sleep

3. Srava (oozing)

- 0 No discharge
- 1 Occasional discharge after itching.
- 2 Occasional oozing without itching.
- 3 Excessive oozing making clothes wet

4. Rukshta(Dryness)

- 0- No dryness
- 1- Dryness with rough skin (*Ruksha*)
- 2- Dryness with scaling (*Khara*)
- 3- Dryness with cracking (*Parusha*)

5. Pidikotpatti (eruption)

- 0 No eruption in the lesion
- 1 Scanty eruptions in few lesions
- 2 Scanty eruptions in at least half of the lesion
- 3 All the lesions full of eruption

6. Vaivaranyata (Discoloration)

- 0 Nearly normal skin colour
- 1 Brownish red discoloration
- 2 Blackish red discoloration
- 3 Blackish discolouration

7. Raji (Thickening of skin)


- 0 No thickening of skin
- 1 Thickening of skin but no criss-cross marking
- 2 Thickening with criss-cross marking
- 3 Severe lichanification

Ingredients



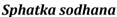
Showing Pharmaceutical study of Rasapushpadi malahara





Parada shodhana





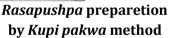


Kasis nirjalikaran



Rasapushpa preparetion by Damroo yantra method







Reducing Rasapushpa in to fine powder







Rasapushpadi malahara preparetion

EASI (Eczema Area and Severity Index) score

A representative area of eczema is selected for each body region. The intensity of redness (erythema), thickness (induration, papulation, oedema), scratching (excoriation) and lichenification (lined skin) of the eczema is assessed as none (0), mild (1), moderate (2) and severe (3). Half scores are allowed.

Table 1: Showing EASI score

Intensity	Absent	Mild	Moderate	Severe	
Redness					
	Score 0	Score 1	Score 2	Score 3	
Thickness					
	Score 0	Score 1	Score 2	Score 3	
Scratching					
	Score 0	Score 1	Score 2	Score 3	
Lichenification					
	Score 0	Score 1	Score 2	Score 3	

Table 2: Showing calculation of EASI Score

Head/ Neck	E+I+Ex+Lx Area x0.1	(+++)x x0.1	
Upper limb	E+I+Ex+Lx Area x0.2	(+++)x x 0.2	
Trunk	E+I+Ex+Lx Area x0.3	(+++)x x 0.3	
Lower limb	E+I+Ex+Lx Area x0.4	(+++)x x 0.4	
EASI	Sum of all above body area	BARC	Total score

Grouping and Administration of Drug

30 clinically diagnosed and registered patient of *Vicharchika* were divided randomly into 2 groups. Each group has 15 patients.

Group A- 15 clinically diagnosed and registered patient of *Vicharchika* were treated twice daily by *Rasapushpadi malahara sample* 1st (*RPM*₁), *made by kupi pakwa method*. External Application was done on lesions.

Group B- 15 clinically diagnosed and registered patient of *Vicharchika* were treated twice daily by *Rasapushpadi malahara* sample 2nd (RPM₂, made by *Damru yantra vidhi*. External Application was done on lesions.

Study design

Study type: Randomized open trial

Purpose: Treatment **Masking**: Open label **Timing**: Prospective

End point: Efficacy and safety

No. of group: Two

Number of patients for completed the clinical trial: 30, from the OPD and IPD of NIA Jaipur.

Follow-up Study: Follow-up of patient was done on 15th and 30th days of treatment. Improvement in the symptoms if any and other effects were noted down.

Statistical Analysis

The information gathered on the basis of observation made about various parameters was subjected to statistical analysis in terms of Mean, Standard Deviation and Standard error (SE). In Stat Graph Pad 3 software was used & For Nonparametric Data Wilcoxon matched-pairs signed ranks test is Used While for Parametric Data Paired 't' Test is used and results Calculated. Paired t test was carried out at p<0.05, p<0.01, p<0.001.

For intergroup comparisons, for the nonparametric variables we used MANN-WITNEY Test for statically analysis. The results were calculated.

• Insignificant: P > 0.05

Significant: P < 0.05

Highly significant: P < 0.01, P < 0.001, P < 0.0001

RESULTS

All the Results are calculated by using Software: **InStatGraphPad 3.**

- For Nonparametric Data Wilcoxon matchedpairs signed ranks test is used while for Parametric Data Paired 't' Test is used and results Calculated in each group.
- For calculating the Inter group comparison,
 Mann-Whitney Test & Unpaired 't' Test was used.

Table 3: showing effect of therapy on subjective parameters (wilcoxon matched pairs single ranked test)

Variable	C	Mean		M Dicc	%	CD.	CE		C
Variable	Gr.	BT	AT	Mean Diff.	Relief	SD±	SE±	p value	S
Kandu	Gr. A	2.53	.87	1.67	65.79	1.06	.653	p<.00001	HS
	Gr. B	2.73	.73	2.0	73.17	1.14	.460	p<.00001	HS
Daha	Gr. A	2.33	0.67	1.67	71.43	1.04	.635	p<.00001	HS
	Gr. B	2.0	0.60	1.40	70.00	.92	0.503	p<.00001	HS
Srava	Gr. A	1.20	0.27	0.93	77.78	1.08	1.203	p=0.007584	S
	Gr. B	1.33	0.33	1.00	75.00	0.83	0.679	p=.000173	S
Rukshta	Gr. A	47	0.53	0.93	3.64	1.02	0.656	p=.004666	S
	Gr. B	.53	0.47	1.07	69.57	0.83	0.612	p=.000046	S
Pidikotpatti	Gr. A	.13	0.73	1.40	65.63	0.90	0.433	p<.00001	HS
	Gr. B	1.67	0.60	1.07	64.00	0.73	0.485	p<.00001	HS
Vaivarnya	Gr. A	2.47	2.13	1.33	13.51	0.60	0.479	p=.063828	NS
	Gr. B	2.07	1.60	0.47	22.58	0.83	0.673	p=0.063723	NS
Raji	Gr. A	1.40	0.60	0.80	57.14	1.02	0.542	p=0.014257	S
	Gr. B	0.93	0.27	0.67	71.43	0.67	0.631	p =.002327	S
EASI Score	Gr. A	2.94	1.65	1.29 Junilijan	43.99	1.16	0.571	p=.000516	S
	Gr. B	3.16	1.49	1.67	52.74	1.21	0.522	p<.00001	HS

(HS: Highly Significant S: Significant NS: Non Significant)

Table No.4 showing details of symptom wise results

Subjective parameters	% Relief in Group A	% Relief in Group B
Kandu	65.79	73.17
Daha	71.43	70.00
Srava	77.78	75.00
Rukshata	63.64	69.57
Pidika	65.63	64.00
Vaivaranyata	13.51	22.58
Raji	57.14	71.43
EASI	43.99	52.74

Discussion: Above data shows some findings as follows

➤ In present study Group B showed **highly significant** in EASI Score while Group A showed **significant result** (which is main criteria of assessment of Eczema). In *Kandu, Daha, Pidika* both group A & B showed highly significant result clinically as well as statistically (P<0.001) while in *Srav, Rukshta & Raji* group A & Group B Highly Significant and *Vaivarnya* shown Non Significant result. However intergroup comparison shown that there is no major difference in efficacy of both drugs.

➤ In overall assessment of therapy RPM₁ shown better results in *Daha*, *Srava*, *Pidika* while RPM₂ shown better result in *Kandu*, *Rukshta*, *Vaivarnya*, *Raji* & EASI.

Probable Modes of Actions of the Drug

Selection of trial drug is milestone in any research project because success of the project is totally depends on that. Selection of drugs was the most difficult job in this trial. While selecting the trial the following points was taken into consideration.

Trial drug should be effective, safe & economic & easily available.

- As recurrence is the most serious problem so it must have some property to check the relapse of disease.
- Drug should be easy for administration.

Rasapushpadi malahara

Rasapushpadi malahara contains drug parada, Kasisa, Saindhava, Sphatika, wax & Til taila.

Parada is Tridoshghana. Kushtaghana by prabhav. And Ushna Veerya properties & can be used locally to treat the Vicharchika (Eczema) which has Kapha dominance.

Kasisa is Kapha vatashamak, Khsar amla and Kashay rasa, Ushna virya, Rakta shodhana and Kustaghana properties so can be used locally to treat the Vicharchika (Eczema) which has Kapha dominance.

Saindhava lavana have Tridoshaghana property. Acts as synergist of another drug so we can use it with Parada and Kasisa.

Base used in *Malahara kalpana* - In Indian system of Medicine *ghee, Navneet, tail, Siktha, Gandhviroja, Raal, Tutha, Sphatica* etc can be used as a base of *Malahara kalpana*.

Ghrita, Navneet, Taila, Siktha, Raal etc are oleaginous bases & have high degree of compatibility with a variety of medicaments. Bases of these types are occlusive, increase skin hydration by reducing the rate of loss of surface water. Skin hydration on the other hand may increase drug activity. These oleaginous bases also minimize temperature effects. These bases solely can be used for their skin moisturizing effect.

Upon topical application, the active principle of the *Malahara/Malaham* reaches to the deeper tissues through *Siramukha* & *Swedavahi Srotasa* by virtue of its stains it with its *Sukshma* & *Tikshna* property. Due to its *Ushna*, *Laghu*, *Ruksha* properties it removes the obstruction in *Swedavahi Srotasa* &

allows the local toxins to flow out through the *Sweda*, thus clearing out the micro channels.

Siktha has Jantughna, Vranaropana, Sandhaniya, Kushthahara, Vipadikahara, Vataraktahara.

CONCLUSION

Following conclusions can be drawn from current research project

- As it has mentioned in the Ayurveda classics, in *Rasashastra*, *Alpamatraupyogitwhat.....* hence it is clear that *Rasaushadhi* shows better result than the *Kashtaushadhi* as it possess much greater potential and hence also require in the small quantity. It was also proved in the study drug *Rasapushpadi malahara*.
- *Charak* also has mentioned the *Parada* in the skin disease hence it is clear that *Parada* is in use in skin diseases since long time.

REFERENCES

- 1. Sharma Sadanand, Rasatarangini, 11th edition reprint 2014, Motilal Banarasi Das, Delhi, 11th edition, 6/54-55. page 113.
- 2. Sharma Sadanand Rasatarangini, 11th edition reprint 2014, Motilal Banarasi Das Delhi, 6/29-31, page 108.
- 3. Sharma Sadanand, Rasatarangini, 11th edition reprint 2014, Motilal Banarasi Das, Delhi, 6/32-38, page 109.
- 4. Sharma Sadanand Rasatarangini, 11th edition, Motilal Banarasi Das, Delhi, 6/62-64, page 115.
- 5. Brahamanand Tripathi, Charak Samhita, edition 2013 Chaukhamba Sanskrit Pratishthan, Delhi, Chikitsasthana 7/26, page 252.
- 6. Brahmanad Tripathi, Astang hridaya, Edition 2009, Chaukhamba Sanskrit Pratishthan, Delhi, Nidansthana 14/18, page 370.
- 7. Ambika Datta Shastri, Sushruta Samhita, Reprint 2013, Chaukhamba Surbharti, Varanasi, Nidanasthana, 5/13, page 322.

Cite this article as:

Reetesh Ramnani, Mukesh Chaudhari, Amit kumar Sharma, K.Shankar Rao. A Randomized Clinical Trial of Rasapushpadi Malahara on Vicharchika w.s.r.to Eczema. International Journal of Ayurveda and Pharma Research. 2019;7(5):49-55.

Source of support: Nil, Conflict of interest: None Declared

*Address for correspondence Dr. Reetesh Ramnani

PhD Scholar,

Department of Rasashastra & Bhaishajya Kalpana,

National Institute of Ayurveda Jaipur India.

Email: riteshramnani@gmail.com

Mob: 9414906622

Disclaimer: IJAPR is solely owned by Mahadev Publications - dedicated to publish quality research, while every effort has been taken to verify the accuracy of the content published in our Journal. IJAPR cannot accept any responsibility or liability for the articles content which are published. The views expressed in articles by our contributing authors are not necessarily those of IJAPR editor or editorial board members.

Fig 1: Showing clinical effect of RPM¹ on Vicharchika





Before Treatment

After Treatment

Fig 2: Showing clinical effect of RPM² on Vicharchika





Before Treatment

After Treatment







After Treatment