ISSN: 2322 - 0902 (P) ISSN: 2322 - 0910 (O)



Research Article

CLINICAL EFFICACY OF UDVARTANA WITH LEKHANA BASTI IN HYPERCHOLESTEROLEMIA

Lolashri S J1*, Kiran M Goud2, Usha R3

*¹Reader, ²Professor, Department of Panchakarma, Sri Kalabyraveshwara Swamy Ayurvedic Medical College, Hospital and Research Centre, Bangalore, Karnataka, India.

³Deputy Medical Superintendent, Sri Kalabyraveshwara Swamy Ayurvedic Medical College, Hospital and Research Centre, Bangalore, Karnataka, India.

ABSTRACT

Now a day, due to increase in industrialized population include a sedentary lifestyle and a diet characterized by the excessive consumption of saturated fats, trans fatty acids and cholesterol which tends to increase blood cholesterol levels. Raised total cholesterol is a major cause of disease burden in both the developed and developing world as a risk factor for Ischemic heart disease and stroke. In *Ayurveda*, this condition can be considered under *Santarpanotthavyadhi*. Due to *Santarpanothanidanas* there will be increase in the *Pichilla* and *Snehagunas* which in turn causes *Ama*, if further same *Nidanas* are continued leads to *Madhuratara* of *Ama* and *Annarasa* causes the circulation of increased *Meda*ie: *Shareera Anukraman Atisnehan Medo Janayati*. To combat this condition *Acharyas* have mentioned about *VatagnaAnnapana*, *Ruksha-Ushna* i.e., *Ruksha Udvartana*, *Lekhana Basti* etc lines of treatment. Hence this study was taken up to see the efficacy of the treatment protocol mentioned for the better management.

It was an open label clinical study done on 10 patients. Patients were subjected to *Sarvanga Udvartana* with *Kolakulatthadichurna* and *Lekhanabasti* for a period of fifteen days. In the present study, the effect of the treatment has shown statistically Highly Significant (p<0.01) results on Serum Cholesterol and LDL. As the study was conducted to know the combined effect of *Bahyaupakrama* along with the *Lekhanabasti*, the usefulness of individual *Upakrama* found limited. So probably administration of these *Upakramas* in single dimension one after the other along with proper diet and physical exercise in frequent intervals may yield good results.

KEYWORDS: Hypercholesterolemia; *Udvartana*; *Lekhanabasti*; Lipid profile.

INTRODUCTION

In the present era, industrialized population include a sedentary lifestyle and a diet characterized by the excessive consumption of saturated fats, trans fatty acids and cholesterol which tends to increase blood cholesterol levels. [1] Globally, one-third of ischemic heart disease is attributable to high cholesterol. Overall, raised cholesterol is estimated to cause 2.6 million deaths (4.5% of total) and 29.7 million disability adjusted life years. Raised total cholesterol is a major cause of disease burden in both the developed and developing world as a risk factor for Ischemic heart disease and stroke. A 10% reduction in serum cholesterol in men aged 40 has been reported to result in a 50% reduction in heart disease within 5 years. [2]

In Ayurveda, this condition can be considered under *Santarpanotthavyadhi*. During the process of *Aharapachana*, the *Kapha* is produced as the *Mala rupa* of *Rasa pachana*.^[3] If an individual indulging in *Shleshmalaaharasevana*, *Adhyashana*, *Ayavyama*,

Divaswapana there will be an alteration in this metabolic process there by impairing the Atmarupa of Kapha, in turn increases its Pichilla and Snehaguna which causes Ama leading to Madhuratara of Annarasa further forms Shareera Anukrama Atisneha leading to the stage of increase in Medas. This pathological sequence can be comparable to conditions like hypercholesterolemia.

Considering the *Nidanas* our *Acharya s* mentioned about the administration of *Katu, Tikta Kashaya rasa pradhana, Ruksha Ushnagunapradhana* lines of treatment to combat this condition.^[4] Accordingly, treatment modalities like *Ruksha Ushna Basti, Lekhana Basti, Isl Ruksha Udvartana,* internal administration of *Virukshaniya* and *Chedaniyadravyas* are described.

Thus with the above concept, a randomized clinical study was done to evaluate the synergetic efficacy of *Udvartana* and *Lekhana Basti* in Hypercholestrolemia.

Objective of the Study

• To evaluate the therapeutic effect of *Udvartana* with *Lekhanabasti* in Hypercholesterolemia.

Materials and Methods

Source of Data

• Ten patients with Hypercholesterolemia who fit for *Basti karma* and *Udvartana* were selected for the study from the OPD and IPD of SKAMC, H&RC, Bangalore -104.

Diagnostic Criteria:

Based on the serological investigations ATP III guidelines; [6]

- LDL > 100mg/dl
- Total Cholesterol > 200mg/dl
- HDL< 30mg/dl

Inclusion Criteria

- Patients having one or more of the diagnostic criteria with or without obese/overweight.
- Patients fit for *Bastikarma*^[7] and *Udvartana*.
- Patients of either sex between the age group of 18 to 60 years.

Exclusion Criteria

- Patients unfit for *Basti karma*^[8] and *Udvartana*.
- Other systemic diseases which intervenes with the course of treatment.

Study Design

- 10 patients of Hypercholesterolemia were selected for the study.
- Patients were subjected to *Sarvanga Udvartana* with *Kola-kulatthadichurna* and *Lekhanabasti* for a period of fifteen days.
- Post-test of investigation was done on the 16th day of treatment.

Materials

- *Udvartana* was done with *Kola-Kulatthadichurna* for the duration of 35minutes.^[9]
- After Sarvanga Udvartana patients were asked to take warm water bath and then rest for about 15 minutes. Later Sthanikaabhyanga was done with Triphaladitaila^[10] followed by Sthanika

Nadi Sweda to Shroni, Kati, Vankshana and Pakwashayapradesha and then Basti was administered.

- *Lekhanabasti* was administered in the pattern of *Kala basti*^[11] (6 *Niruhabastis* of *Matra*-575ml^[12] and 9 *Anuvasanabastis* of matra-140ml alternatively).
- Madhu-70ml, Saindhava lavana-5gm, Yavakshara-10gm, Katu taila-80ml, Lekhaniya-ganadravya kalka-40gm, Triphala kwatha-300ml, Gomutra-70ml.
- Anuvasanabasti with Triphaladitaila.
- After *Basti*, in the *Paschat karma* was advised about rest, *Laghuaharapatya* and instructed about *Astavarjya bhavas*.

Assessment criteria

Assessment was done before the treatment and after the treatment.

- Total Cholesterol
- LDL
- HDL

Observations

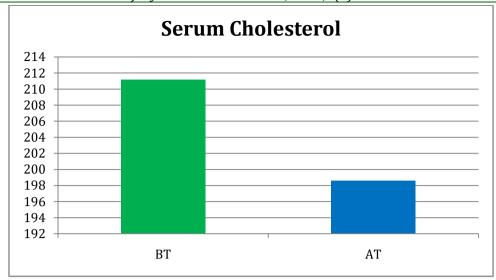
- Among 10 patients maximum of 8 (80%) were female and 2 (20%) were male.
- 5 (50%) patients in between the age group of 25-35 years, 3 (30%) patients in between the age group of 36-45 years and 2 (20%) patients in between the age group of 46-55 years.
- All the patients were married.
- Maximum of 5 (50%) patients were house wives and 3 (30%) were in Social service, 1 (10%) was yoga instructor and 1 (10%) was Bank employee.
- Maximum of 7 (70%) patients were having the chronicity of 1-10years, 2 (20%) patients were of 11-20years and 1 (10%) patient was with chronicity since 43 years.
- All the patients in the study belong to *Kapha-Vataprakruti*.

Results: The results of the study parameters after the treatment are as follows;

Result on Serum Cholesterol

Table 1: Effect of the Treatment on Serum Cholesterol

Serum Cholesterol									
ВТ			AT			Paired 't' test			
Mean	S.D	S.E.M	Mean	S.D	S.E.M	't'	p	Re	
211.2	14.40	4.55	198.6	12.21	3.86	4.3520	< 0.01	HS	

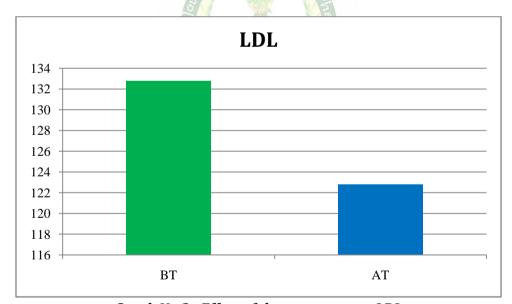


Graph No.1 - Effect of the treatment on Serum Cholesterol

The mean score of Serum Cholesterol before treatment was 211.2 reduced to 198.6 after treatment **Result on LDL**

Table 2: Effect of the treatment on LDL

LDL									
BT			AT			Paired 't' test			
Mean	S.D	S.E.M	Mean	S.D.yur	S.E.M	't'	p	Re	
132.8	22.0	6.96	122.8	13.04	4.12	2.0319	<0.01	HS	

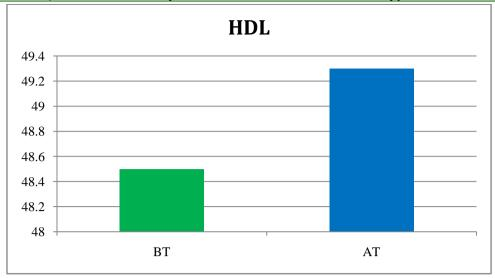


Graph No.2 - Effect of the treatment on LDL

The mean score of LDL before treatment was 132.8 reduced to 122.8 after treatment. **Result On HDL**

Table No.3 - Effect of the treatment on HDL

Serum Cholesterol									
	BT		AT			Paired 't' test			
Mean	S.D	S.E.M	Mean	S.D	S.E.M	't'	p	Re	
48.50	4.01	1.27	49.30	3.74	1.18	1.1239	>0.05	INS	



Graph No.3 - Effect of the treatment on HDL

DISCUSSION

In Hypercholestrolemia there is raise in serum cholesterol levels which can be defined in different requisites like Shareera Anukrama Atisneha, Raktagata Sneha, Medodosha, Kaphamedavrutavata, Shonithabhisyanda. In all these the prime Dushyas are Kapha, Meda, Rasa and Rakta. Hence to combat condition Acharvas mentioned Vatagnaannapana, Shleshmamedohara lines of treatment, Ruksha-ushna Basti, Ruksha Udvartana etc. In the present study, Sarvanga Udvartana with Lekhana Basti was given for 10 patients of Hypercholesterolemia and the assessment was done before the treatment and after the treatment. It was found to be statistically highly significant (p<0.01) results in parameters Serum Cholesterol and LDL. i.e., the mean score of Serum Cholesterol before treatment was 211.2 reduced to 198.6 after treatment and the mean score of LDL before treatment was 132.8 reduced to 122.8 after treatment.

This effect of treatment was probably due to; *Udvartana* has the beneficial effects like *Kaphahara*, *Vatahara*, *Pravilayana* of *Medas*, *Sthirikarana*, *Twakprasadakara* which are antagonistic to the condition. *Lekhana* is a process of *Karshana* which causes *Dhatu*, *Mala* and *Dehavishoshana*. *Lekhana Basti* is a form of *Ushna Tikshna Basti* in which the durgs contains *Katu*, *Tikta* and *Kashaya Rasas*, *Katu Vipaka* and *Ushna Veerya* mainly which acts directly on *Kapha* and *Medas*.

Mode of action of *Udvartana*

Due to rubbing mechanism of *Udvartana* in *Pratilomagati* the form of touch, pressure and vibration sensations, the tactile receptors in the skin get stimulated. This causes deformation of deeper tissues by influencing on mechano-receptive somatic senses and thermo-receptive senses, in turn

produces heat in the skin leads to warmth in blood. Further activates the heat sensitive neuron which in turn carries the signal to heat gain center situated in the posterior hypothalamus nucleus. Thus, activates the sympathetic center and normalizes the secretion of adrenalin and nor adrenaline, which accelerates the normal cellular metabolic activities hence, maintains the normal homeostasis.^[13]

In other view due to the mechanism in *Udvartana*, if the heat produced becomes excessive, the activated heat sensitive neurons carries the signal to the heat loss center situated in the anterior preoptic nucleus in hypothalamus which sends inhibitory impulses to sympathetic center causes increases in the peripheral vasodilation. So the cutaneous and subcutaneous blood flow increases and also simultaneously the sweat pores in the skin get opened causes profuse sweating there by removes the excess of heat produced along with the elimination of the toxins through sweat.^[14]

This above mechanism is explained by *Acharya Sushruta* as, by performing *Udvartana* there occurrence of *Gharshana* due to which the *Viviktatva* of the *Siramukha* in the *Srotas* caused. This in turn activates the *Agni* seated in the *Twacha*. Thus, causes the *Pachana* of the *Dushita Doshas* and excreted out in the form of *Mala* through *Sweda*.^[15]

The mode of action of Basti

It can be explained, as the *Bastidravya* inserted through *Bastinetra* in *Gudapradesha* reaches *Pravahini* and *Visarjinigudavalis*. By the pressure applied in the *Bastiputaka* the *Bastidravya* gets pushed further into *Antra*. It traverses whole of *Pakvashaya* including *Antra* and reaches upto *Nabhipradesha*. *Pakvashaya* is the chief organ for the action of *Basti* and is the *Ashaya* where the *Dravya* can stay for some time. *Jataragniamsha* is present in

Pakvashaya as Katu Avasthapaka takes places here. The Agni here has only Shoshana guna and avoids any complex digestion chain formations. From their the Veerya of the Bastidravya spreads all over the body similar to the water poured at the root of a tree reaches until the end of the leaves through the various channels.158 Various branches of Adhogamidhamanis present in Pakvashaya absorb the Veerya and carry it to Urdhvagami and Tiryakgamidhamanis. In Basti it is the Veerya of the Dravya which brings about an action. [16]

CONCLUSION:

The present study was conducted stressing upon the therapeutic perspective to know the combined effect of the *Shodhana* procedures in terms of both *Bahya* and *Abhyantara* i.e., *Udvartana* is a *Bahir parimarjanachikitsa*; as *Parimarjana* is the *Paryaya* of *Shodhana*, this can be considered as *Bahya Shodhana* procedure. *Basti karma* is the *Abhyantara Shodhana*, in which *Lekhana Basti* is indicated for *Kaphadosha* and *Medodhatuvikaras*.

The effect of treatment was shown statistically Highly Significant results after treatment in the parameters of Serum Cholesterol and LDL.

This study was a multi dimensional approach, to know the synergistic effect of *Udvartana* and *Lekhana Basti*. Hence, each treatment independently in larger sample size, with frequent intervals, with proper diet and physical exercise will yield further better results.

REFERENCES

- 1. Bhatnagar D, Soran H, Durrington PN "Hypercholesterolaemia and its management", 2008, cited on www.wikipedia.com, accessed on 4th April 2019.
- 2. Carrol, Margaret, "Total and High-density Lipoprotein Cholesterol in Adults: National Health and Nutrition Examination Survey, April 2012, cited on; www.wikipedia.com, accessed on 4th April 2019.
- 3. Agnivesha, Charaka Samhita, Ayurveda Deepika Commentary of Chakrapani, edited by; Vaidya Yadavji Trikramji Acharya, Choukambha Surabharati Prakashan, Varanasi, reprint-2011, Sutra Sthana, 20th Chapter, Verse-18, Pp. 738, pg
- Agnivesha, Charaka Samhita, Ayurveda Deepika Commentary of Chakrapani, edited by; Vaidya Yadavji Trikramji Acharya, Choukambha Surabharati Prakashan, Varanasi, reprint-2011, Sutra Sthana, 20th Chapter, Verse-19, Pp. 738, pg no-115.
- 5. Sushruta, Sushruta Samhita, Nibandha Samgraha Commentary of Sri Dalhanacharya and Nyaya

- Chandrika Panjika on Nidanasthana Commentary of Sri Gayadasacharya, by; Vaidya Yadavji Trikramji Acharya Varanasi, Choukambha Surabharati Prakashan, reprint-2008, Chikitsa Sthana, 38th Chapter, Verse-82, Pp: 824, pg no-545.
- 2008 guideline for the diagnosis and management of Dyslipidemia for adults,> 18 years old, February 2008, accessed on April 4th 2019.
- 7. Agnivesha, Charaka Samhita, Ayurveda Deepika Commentary of Chakrapani, edited by; Vaidya Yadavji Trikramji Acharya, Choukambha Surabharati Prakashan, Varanasi, reprint-2011, Siddhi Sthana, 2nd Chapter, Verse-14-19, Pp: 738, pg no-688, 689.
- 8. Agnivesha, Charaka Samhita, Ayurveda Deepika Commentary of Chakrapani, edited by; Vaidya Yadavji Trikramji Acharya, Choukambha Surabharati Prakashan, Varanasi, reprint-2011, Siddhi Sthana, 2nd Chapter, Verse-14-19, Pp: 738, pg no-688, 689.
- 9. Ayurvediya Panchakarma Vignana, by; Vaidya Haridas Sridhara Kasture, Sri Baidhyanath Ayurveda Bhavana, Ahmadabad, 9th edition, year of edition-2006, Pp-654, pg no-84.
- 10. Sri Chakrapanidatta, Chakradatta, and Savimishra 'Vaidyaprabha' Hindi Commentary of DrIndradeva Tripati, edited by; Acharya Ramanath Dwivedi, Choukambha Sanskrit Samsthana, Varanasi, reprint-2002, 36th Chapter, Verse-31-32-33, Pp: 542, pg no-223.
- 11. Vagbhata, Astanga Hrudaya, Sarvanga Sundara Commentary of Arunadatta and Ayurveda Rasayana Commentary of Hemadri, edited by; Pandit Hari SadasivaSastri Paradikara Bhisagacharya, Choukambha Surabharati Prakashan, Varanasi, reprint-2010, Sutra Sthana, 19th Chapter, Verse-64 Pp: 956, pg no-282.
- 12. Sharangadhara, Sharangadhara Samhita, Jiwaprada Hindi Commentary by; Dr Smt Shailaja Srivastava, Choukambha Orientalis, Varanasi, reprint-1998, Uttara Khanda, 6th Chapter, Verse-3, Pp: 578, pg no-375.
- 13. John E Hall, Guyton and Hall text book of medical physiology, Elsevier publication, 12th edition, Pp: 1020, pg no- 869.
- 14. John E Hall, Guyton and Hall text book of medical physiology, Elsevier publication, 12th edition, Pp: 1020, pg no-600.
- 15. Sushruta, Sushruta Samhita, Nibandha Samgraha Commentary of Sri Dalhanacharya and Nyaya Chandrika Panjika on Nidanasthana Commentary of Sri Gayadasacharya, by; Vaidya Yadavji

Trikramji Acharya Varanasi, Choukambha Surabharati Prakashan, reprint-2008, Chikitsa Sthana, 24th Chapter, Verse-52-56, Pp: 824, pg no-489.

16. Sushruta, Sushruta Samhita, Nibandha Samgraha Commentary of Sri Dalhanacharya and Nyaya Chandrika Panjika on Nidanasthana Commentary of Sri Gayadasacharya, by; Vaidya Yadavji Trikramji Acharya Varanasi, Choukambha Surabharati Prakashan, reprint-2008, Chikitsa Sthana, 35th Chapter, Verse-24-25, Pp: 824, pg no-527.

Cite this article as:

Lolashri S J, Kiran M Goud, Usha R. Clinical Efficacy of Udvartana with Lekhana Basti in Hypercholesterolemia. International Journal of Ayurveda and Pharma Research. 2019;7(3):20-25.

Source of support: Nil, Conflict of interest: None Declared

*Address for correspondence Dr Lolashri S J

Reader, Department of Panchakarma, Sri Kalabyraveshwara Swamy Ayurvedic Medical College, Hospital and Research Centre, Bangalore, Karnataka, India.

Ph: 9738671971

Email: silolashri@gmail.com

Disclaimer: IJAPR is solely owned by Mahadev Publications - dedicated to publish quality research, while every effort has been taken to verify the accuracy of the content published in our Journal. IJAPR cannot accept any responsibility or liability for the articles content which are published. The views expressed in articles by our contributing authors are not necessarily those of IJAPR editor or editorial board members.

