ISSN: 2322 - 0902 (P) ISSN: 2322 - 0910 (O)

# **Case Study**

# EFFECT OF *VIRECHANA KARMA* IN *VICHARCHIKA* WITH SPECIAL REFERENCE TO ECZEMA – A CASE REPORT

## Rangasubhe Poornima<sup>1\*</sup>, Umesh V. Purad<sup>2</sup>, S.N.Belavadi<sup>3</sup>

\*¹P.G. Scholar, ²Professor & H.O.D, of P.G. Studies in Panchakarma, ³Professor & H.O.D, Dept. of P.G. Studies in Kayachikitsa, D.G.M.Ayurvedic Medical College, Gadag, Karnataka, India.

#### **ABSTRACT**

Panchakarma is a specialized branch of Ayurveda, which deals with both aspects of Ayurvedic treatment which are purification as well as pacification of vitiated Doshas. Virechana (Purgation) is considered as Agra Chikitsa (main treatment) in all types of Kushtarogas (skin diseases) and also given Pradhanyata in Pittaja type of Kushtas. Vicharchika is a type of Kshudra kushta with Pitta and Kapha dosha pradhanyata and has the symptoms like Kandu (itching), Srava (discharge), Pidaka (eruption) and Shyavavarna twacha (blackish discoloration of skin). Vicharchika is often correlated with Eczema based on its clinical presentation. Acharya Kashyapa mentioned it as Sadhya vyadhis (curable disease). The main line of treatment of Vicharchika is Shodhana (purification) and Shamana (pacification). Among the Shodhana karma, Virechana is chiefly advised along with Shamanaushadi. We are presenting a case of Vicharchika, who made a remarkable improvement in the condition with these lines of treatment.

**KEYWORDS:** Vicharchika, Eczema, Virechana, Shamanaushadi, Kushtarogas.

## **INTRODUCTION**

The skin is much more than just a protective coat and encounters a high number of antigens at the interface between the body and the surrounding environment. [1] Vicharchika is often correlated with Eczema based on its clinical presentation. Eczema is a chronic inflammatory skin disease, clinically and histologically very similar to contact dermatitis. [2] Eczema offers a wide clinical spectrum ranging from minor forms presented by a few dry eczematous patches to major forms with erythematous rash. [3] Cardinal features of Eczema are erythematous skin lesions, flexural lichenifications or papules which go along with an intense pruritus and cutaneous hyper reactivity. [4]

The word 'Kushta' is a broad term which covers almost all Twacha gata vikaras. Kushta is produced by vitiation of seven factors which are 3 Doshas (Vata, Pitta, Kapha) and 4 Dushyas (Twak, Rakta, Mamsa and Lasika). Because of Amshamshakalpana of Doshas different skin lesions with varied pain, colour and shape are found in

Kushta. Kushtas are divided into two groups Sapta Mahakushta and Ekadasha Kshudrakushta<sup>[6]</sup>. Vicharchika is one of the Kshudrakushta with pitta and Kapha dosha pradhanyata and has the symptoms like Kandu, Srava, Pidaka and Shyavavarna twacha. Acharya Kashyapa mentioned it as Sadhya vyadhi. Virechana expels out the vitiated Doshas from the Adhobhaga. Virechana is considered as Agra chikitsa in all types of Kushtarogas and also given Pradhanyata in Pittaja type of Kushtas.

- *Nirukti*: The word *Vicharchika* is derived from root word *'Charcha'* with *'vi' Upasarga* which means a form of coetaneous eruptions with itch and scab.
- Paribhasha: Vicharchika is one of the Kshudra kushta with symptoms like Kandu, Pidaka, Shyava and Bahusrava.

*Nidana* (Aetiology)<sup>[7]</sup>: There is no mention of *Nidana* for *Vicharchika* in literatures as such, so we considered *Samanya Nidana* of *Kushta*. (Table 1)

Table 1: Showing Samanya kushta nidanas

Aaharaja	Viharaja	Panchakarma
Viruddha ahara like fish + milk, heated honey,	Suppression of urge of vomiting and	Improper
consuming curd at night etc	other natural urges	application of
Uncooked food	Sexual act in indigestion condition	Panchakarma

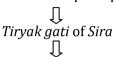
Intake of food before the previous meal not yet digested	Divaswapna (Day sleep)	Chikitsa.
Excessive intake of Masha, Mulaka, pastry and Tila	Insult to Brahmins and preceptors etc.	
Milk and jaggery		
Freshly harvested grains, curd, fish, salt and sour substances.		

## Samprapti (Pathology)[8]

Nidana sevana like Viruddha ahara, suppression of natural urges

Û

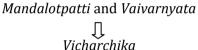
Vataadi doshaprakopa



Shitila and Dushita tvak, Rakta, Mamsa and Lasika



Stanasamshraya in Twacha



Samprapti ghatakas

Doshas: Tridoshas

Dushya: Twak, Rakta, Mamsa and Lasika

Ama: Jataragni mandtajanya

Agni: Jatharagni and Dhatwagni mandya Srotas: Rasa, Rakta, Mamsa, Udakavaha

**Srotodushti prakara**: Sanga and Vimarga gamana

Adhistana: Twacha (forth layer- Caraka and fifth

layer -Sushruta)
Roga marga: Bahya

Vyadhi Swabhava: Chirakari Vyakta sthana: Twacha

# Purva roopa (Premonitory symptoms)[9]

- 1. Atisweda
- 2. Sputa twacha
- 3. Asweda
- 4. Twak shota
- 5. Rooksha twacha
- 6. Dourbalya
- 7. Kandu

*Lakshana:* (Clinical features)[10]

Sa kanduhu pidaka shyava bahusrava vicharchika C.Chi 7/26

Vicharchika usually presents with Kandu (Itching), Pidika (Pimples), Shyava (Discoloration), Bahusrava (Discharge) and Rukshata (Dryness).

All Acharyas have mentioned the same *Lakshanas* as told by *Acharya Charaka*.

#### **Eczema**

Eczema is a pattern of inflammatory response of the skin which is the resultant of delayed type hypersensitivity mediated by memory T lymphocytes in the skin<sup>[11]</sup>. The clinical lesions may be acute (wet and edematous) or chronic (dry, thickened, and scaly), depending on the persistence of the insult. The term eczema is broadly applied to a range of persistent or recurring skin rashes characterized by redness, skin edema, itching and dryness, with possible crusting, flaking, blistering, cracking, oozing or bleeding. Areas of temporary skin discoloration sometimes characterize healed lesions, though scarring is rare. The cause of eczema is unknown but is presumed to be a combination of genetic and environmental factors.<sup>[12]</sup>

# Chikitsa Sutra (Treatment Principles)

Samanya Chikitsa sutra[13]

Vatot<mark>ta</mark>reshu sarpihi vamanam sleshmottareshu kushteshu

Pittottareshu mooksho raktasya virechanam cha agram | C.Chi.7/39

In Vataja predominant Kushta – Sarpi pana

In *Pittaja* predominant *Kushta – Raktamokshana* 

In Kaphaja predominant Kushta – Vamana

In all types of *Kushta, Virechana* is considered to be *Shreshtha* i.e. *Agra* 

In *Kushta, Virechana* should be done by *Trivrut, Danti* and *Triphala*.<sup>[14]</sup>

#### Shodhana (Purification)

# According to Acharya Sushruta[15]

Tatra poorvarupeshu bhayata: samshodhanamasevet su.chi.9/6

During premonitory stage *Shodhana* should be in both upward and downward direction.

#### **Shamana** (Pacification)

*Shamanaoushadi* are advised particularly for the *Vicharchika* by different Acharyas.

## According to Acharya Vangasena[16]

Lepa- Kalka of Snuhi+Sarshapa lepa, paste of Snuhi+Saindaya

Taila- Brihatsinduradi taila, Arka taila, Trna taila, Visa

Ghrita- Panchatikta ghrita and Nili ghrita for Pana

## According to Acharya Chakradatta[17]

Lepa- Sarshapa kalka lepa, Gruhadhumadi lepa, Edagajadi lepa, Haridra lepa, Patya churna with Gomutra (80ml).

Taila- Visha taila, Maha Sinduradya taila, Doorvaadya taila

# According to Bhaishajya Ratnavali[18]

Lepa- Gruhadhumadi lepa, Edagajadi lepa

Kwatha- Aragvadadi kwatha

Churna- Pancha nimbhadi churna

Rasaushadi- Udaya Bhaskara

Taila- Doorvadya taila, Sinduradya taila, Kustharakshasam taila, Shad bindu taila, Maricadya taila, Vicharchikari taila

## **Case Report**

- ➤ Brief History about patient: A 50 year old male, businessman (red chilly seller) by profession, approached to the outpatient department of Panchakarma, DGM Ayurvedic Hospital, Gadag.
- ➤ Chief Complaints: blackish discoloration and cracks on dorsum of both feet with itching sensation since 12 days (Image 1).

## > History of present illness

Patient was apparently normal 12 days back, when he noticed blackish discoloration and cracks on dorsum of both feet with itching sensation. The lesions appeared on dorsum of both feet

simultaneously in the form of small vesicles which later developed itching and oozing.

#### On local examination

- 1. Erythematous lesions on dorsal aspects of both feet (Image 1) with thin serous discharge associated with edema.
- 2. Foul smell and local rise in temperature was noted.

*Chikitsa vrittanta*: For this problem patient has taken analgesics but did not find any relief.

**Poorvavyadhi vrittanta:** No history of any other major illness and neither on any medications. No previous history of any allergy in the patient.

*Kula vrittanta*: All family members are said to be healthy. No family history of any skin disease.

CVS - S1 S2 heard, No cardiac murmurs.

**R.S** - Normal vesicular breath sounds heard.

**Per abdomen-** Soft, non-tender and no Organomegaly.

Based on clinical presentation and examination the case was diagnosed as *Vicharchika* and the following treatment was scheduled.

#### Materials and methods

On admission patient was treated with *Snehapana*, *Sarvanga Abhyanga*, *Swedana* and *Virechana* as mentioned in Table 2.

Table 2: Showing Schedules of Medication

Procedure	Medicine	Days
Snehapana in Arohanakrama	Panchatikta ghrita	1st day- 30ml
	grane	2 <sup>nd</sup> day -50 ml
		3 <sup>rd</sup> day - 90 ml
Sarvanga Abhyanga and Swedana	Manjistadi taila	Day 4th, 5th, 6th
Virechana	Trivrut leha (50gm)	Day 7th, 16 <i>Vegas</i> observed
Samsarjana krama		5 days

- The patient underwent these procedures without any complications.
- On 8th day of discharge after *Virechana* treatment, patient was advised to follow *Samsarjana krama* for 5 days (for *Madhyama shuddi*).

Following medicines were advised

- *Nimbadi kashaya* 10ml TID, before food with equal quantity of water
- *Argwadadi kashaya* 10ml TID, before food with equal quantity of water

- Tab. *Aarogyavardhini vati* one TID, after food with water
- Tab. Kaishora guggulu one TID, after food with water
- For external application *Mahatiktaka lepa* and *Sidhartaka* soap.

Patient was advised to follow up after 1 month.

**Result:** Grading of signs and symptoms after *Virechana* in present case. (Table 3)

Table 3: Grading

Signs and symptoms	<b>Before Treatment</b>	After Treatment
Kandu (itching)	3	2
Pidika (eruptions)	3	1
Shyava (discoloration)	3	0
Bahusrava (discharge)	3	1
Rukshata (dryness)	3	0

#### **DISCUSSION**

# Mode of action of Virechana

## Snehana

Sneha i.e., ghrita by its Sukshma guna and Kledana karma

Sneha acts as a solvent of the morbid Doshas

Ghrita reaches each cells of the body

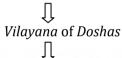
Doshas from the cells diffuse back to Ghrita medium through active and passive transportation

Enters into Srotas, pacifies Vata

It makes *Mriduta* of *Srotas* and *Mriduta* of *Doshas* 

#### Swedana

Swedana karma increases the exchange process between cells



Srotomukha gamana of Doshas

By combined effect of *Snehana* and *Swedana*, *Doshas* will come to the *Koshta* by *Anupravana bhava* and after that they will be expelled out by *Guda marga* 

#### Virechana

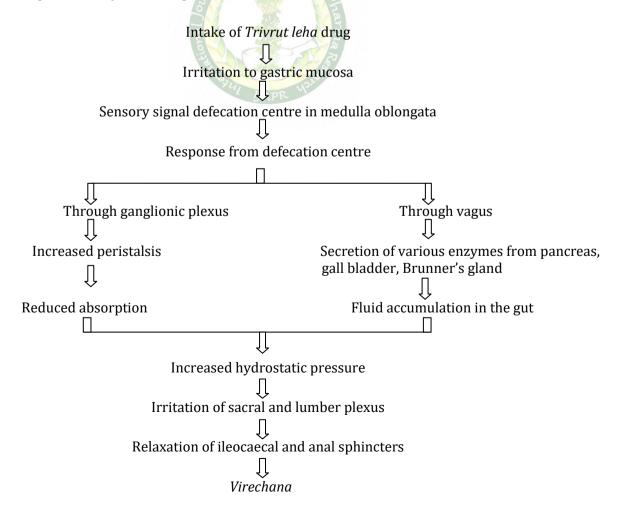










Image 1- Erythematous lesions on dorsal aspects of both feet before treatment

- Image 2-Dorsal aspect of both feet during treatment
- Image 3 Dorsal aspect of both feet after treatment
- Image 4 After treatment

Image 5 - Follow up after 1 month

## Shamana

# Nimbadikashaya

Nimba has Tikta and Kashaya rasa, Laghu, Ruksha guna, Sheeta veerya, Pitta kapha hara, Kandugna, Kusthagna, Vruna hara, Krimihara and Rakta shodaka.

# Aragvadhadadi Kashaya

Aragvada having Madhurarasa, Mrudu, Snigda guna, Sheeta veerya, Pitta hara, Kandughna.

#### Arogyavardhini Vati

The main ingredient in this yoga is *Katuki* which acts as *Bhedana* thus helps in *Agni deepana* 

and proper *Rasa dhatu* formation. Also does elimination of *Dusta pitta* and corrects *Rakta*.

#### Kaishora Guggulu

It is *Rakta shodhaka, Krimighna* and *Shotaghna*.

#### Mahatiktaka Lepa

All ingredients of this *Lepa* are *Tikta rasa* pradhana dravyas, it pacifies the *Pitta* and *Kapha dosha* and it is *Vruna ropana*.

#### Manjistadi taila

The main ingredient of this Taila is Manjista. Manjista is Pittahara and Rakta Shodhaka.

### Patyapatya<sup>[19]</sup>

**Pathya:** Barley, Wheat, Red rice, Green gram, Red gram, Honey, Snake gourd, Ridge gourd, Garlic, Sesame oil, Mustard oil and Urine of horse, camel, buffalo.

*Apathya:* Black gram, Radish, Curd, Milk, Jaggery, meat of Marshy animals, Alcohol, Controlling natural urges like urination, defecation etc, Day sleep.

- Vicharchika in our case presented with complaints of Srava, Kandu, Pidaka and Shyavavarna twacha.
- Virechana karma expels out vitiated Doshas from the body through Guda marga, eliminates the Pitta, Kapha dosha.
- Trivrut leha which are used for Virechana is best among the all Virechana dravya. It has Gunas like Ushna, Tikshna, Sukshma, Vyavayi and Vikasi. It reaches the Hridaya by virtue of its Veerya then following the Dhamani it spreads into the whole body through large and small Srotas.
- Manjistadi taila for Sarvanga abhyanga pacifies the Brajaka pitta of skin.
- Aragvadadi kashaya, Nimbhadi kashaya were having Kushthaghna, Krimighna, Rakta shodhana and Tridosha hara.
- Arogyavardhini vati helps in Agni deepana and proper Rasa dhatu formation and Katuki helps for elimination of Dusta pitta and corrects Rakta. Kaishoraguggulu has Shotahara, Krimighna property; Mahatiktaka lepa has Kandughna, Krimighna. Because of these drugs it pacifies Vicharchika lakshana i.e., Kandu, Srava, Pidaka and Shyavavarna of Tvacha.

#### **CONCLUSION**

- *Vicharchika* is a type of *Kshudrakushta*. In any type of *Kushta shodhana* is advised.
- Among all types of *Shodhana karma Virechana karma* is *Agra*.
- *Virechana* is a procedure one can practice comfortably and can expect good response in *Vicharchika* and other types of *Kuhstas* also.
- Along with Virechana advocating Shamanaushadis and following Patya will give faster and long lasting results.
- In the present case *Virechana karma* is advised because patient has *Pravara bala*.
- The patient responded very well to the treatment of *Virechana karma* with

Shamanaushadi and got relieved of his signs and symptoms (Image 2-5).

#### REFERENCES

- 1. Bos JD, Zonneveld I, Das PK, Krieg SR, van der Loos CM, Kapsenberg ML. The skin immune system (SIS): distribution and immunopheno type of lymphocyte subpopulations in normal human skin. J Invest Dermatol. 1987; 88(5):569-573.
- 2. Taylor B, Wadsworth J, Wadsworth M, Peckham C. Changes in the reported prevalence of childhood eczema since the 1939-45 war. Lancet. 1984; 2(8414):1255-1257.
- 3. Leung DY, Bieber T. Atopic dermatitis. Lancet. 2003; 361(9352):151-160.
- 4. Kay AB. Allergy and allergic diseases Second of two parts. N Engl J Med. 2001; 344(2):109-113.
- 5. Brahmanand Tripathi. Charaka Samhita 1st ed (Vol. I Nidana sthana. Chapter no.5, Verse no.1-3), Varanasi: Chaukhamba Surabharati Prakashan; 2009.p.623.
- 6. Aanantaram Sharma. Susruta Samhita. 1st ed. (Vol. I Nidana sthana Chapter no.5, Verse no.5), Varanasi: Chaukhamba Surabharati Prakashan; 2008.p.494.
- 7. Vaidya Harishchandra Sinha Kushwaha. Charaka Samhita. 2<sup>nd</sup> ed. (Vol. II Chikitsa sthana Chapter no.7), Verse no.4-8, Varanasi: Chaukhamba Orientalia Publishers; 2018.p.196.
- 8. Vaidya Harishchandra Sinha Kushwaha. Charaka Samhita. 2<sup>nd</sup> ed. (Vol II. Chikitsa sthana Chapter no.7), Verse no.9-10, Varanasi: Chaukhamba Orientalia Publishers; 2018.p.197.
- 9. Vaidya Harishchandra Sinha Kushwaha. Charaka Samhita. 2<sup>nd</sup> ed. [Vol. II Chikitsa sthana Chapter no.7), Verse no.11-12, Varanasi: Chaukhamba Orientalia Publishers; 2018.p.197.
- 10. Vaidya Harishchandra Sinha Kushwaha. Charaka Samhita. 2<sup>nd</sup> ed. (Vol. II Chikitsa sthana Chapter no.7), Verse no.26, Varanasi: Chaukhamba Orientalia Publishers; 2018.p.199.
- 11. Sehgal NV. Eczema. In: Text book of clinical dermatology, 4<sup>th</sup> ed. New Delhi: Jaypee Brothers medical publishers (P) Ltd: 2004.p.19.
- 12. Kasper: Harrison's Principles of Internal Medicine, McGraw Hill Medical Publishing Division, New Delhi, 16th edition 2004, p.289.
- 13. Vaidya Harishchandra Sinha Kushwaha. Charaka Samhita. 2<sup>nd</sup> ed. (Vol. II Chikitsa sthana Chapter no.7), Verse no.39, Varanasi: Chaukhamba Orientalia Publishers; 2018.p.209.

- 14. Dr. Nirmal Saxena. Vangasena Samhita, 1<sup>st</sup> ed. (Vol. II Kushta adhaya Chapter no.60), Varanasi: Chaukhamba Sanskrit Series; 2004.p.735.
- 15. Vaidya Ambikadatta Shastry. Sushruta Samhita. Reprint ed. (Vol. I Chikitsa sthana Chapter no.9, Verse no.6), Varanasi: Chaukhamba Sanskrit Sanathan Publishers; 2019.p.63.
- 16. Dr. Nirmal Saxena. Vangasena Samhita. 1st ed. (Vol. II Kushta adhaya Chapter no.60) Varanasi: Chaukhamba Sanskrit Series; 2004.p.729.
- 17. Priya Vrat Sharma. Chakradatta Samhita. 3<sup>rd</sup> ed. (Kishta Chikitsa adhaya Chapter no.50) Varanasi: Chaukambha Publishers; 2002 .p.389.
- 18. Dr.Kanjiv Lochan. Bhaishajya Ratnavali. 1st ed. (Vol. III Kushtachikitsa prakarana Chapter no.54), Varanasi: Chaukambha Sanskrit Sansthan Publishers; 2009.p.35.
- 19. Shri Govindadas Brahmashankara Mishra. Bhaishajya Ratnavali. 18<sup>th</sup> ed. (Vol.III Kushtaroga chikitsaprakarana prakarana Chapter no.54, Verse no.372-378), Varanasi: Chowkambha Sanskrit Sansthan Publishers; 2007.p.914-915.

#### Cite this article as:

Rangasubhe Poornima, Umesh V. Purad, S.N.Belavadi. Effect of Virechana Karma in Vicharchika with Special Reference to Eczema - A Case Report. International Journal of Ayurveda and Pharma Research. 2019;7(9):58-64. Source of support: Nil, Conflict of interest: None Declared

#### \*Address for correspondence Dr. Rangasubhe Poornima

Final Year P.G. Scholar, Department of P.G. Studies in Panchakarma, D.G.M.Ayurvedic Medical College, Gadag. Karnataka.

Mobile: 8951310847

Email: p.n.basutkar@gmail.com

Disclaimer: IJAPR is solely owned by Mahadev Publications - dedicated to publish quality research, while every effort has been taken to verify the accuracy of the content published in our Journal. IJAPR cannot accept any responsibility or liability for the articles content which are published. The views expressed in articles by our contributing authors are not necessarily those of IJAPR editor or editorial board members.